MONTHLY SURVEY ON EXPECTATIONS June 2020

Sent on: 2 June 2020

Deadline for responses: 8 June 2020

| Variable | Median | Decile 1 | Decile 9 | Answers | Graph |
|--|-----------------|-----------------|----------------|------------|-----------|
| 01.Inflation (% change) | median | D COME ! | 20002 | 7 5 | C.up |
| Current month (monthly change) | 0,00 | -0,10 | 0,10 | 57 | Graph1 |
| Next month (monthly change) | 0,10 | 0,00 | 0,30 | 57 | Graph2 |
| In eleven months (12-month change) | 2,50 | 1,90 | 3,00 | 56 | Graph3 |
| In twenty three months (12-month change) | 3,00 | 2,60 | 3,20 | 55 | Graph4 |
| In thirty five months (12-month change) | 3,00 | 2,90 | 3,00 | 55 | Graph5 |
| December 2020 (12-month change) | 2,40 | 1,80 | 2,80 | 57 | Graph6 |
| December 2021 (12-month change) | 2,90 | 2,50 | 3,10 | 56 | Graph7 |
| 02.Monetary Policy rate target (%) (*) | , , , , , | ,,,,,, | | | |
| Following meeting | 0,50 | 0,50 | 0,50 | 57 | Graph8 |
| Second following meeting | 0,50 | 0,50 | 0,50 | 57 | Graph9 |
| In five months | 0,50 | 0,50 | 0,50 | 57 | Graph10 |
| December 2020 | 0,50 | 0,50 | 0,50 | 57 | Graph11 |
| In eleven months | 0,50 | 0,50 | 1,00 | 56 | Graph12 |
| n seventeen months | 0,75 | 0,50 | 1,50 | 56 | Graph13 |
| n twenty three months | 1,00 | 0,75 | 2,00 | 56 | Graph14 |
| n thirty five months | 2,00 | 1,25 | 3,00 | 54 | Graph15 |
| 03.5-Year BCU (%) (*) | 2,00 | 1,25 | 3,30 | 3 T | Ciupiiio |
| n two months | -0,80 | -1,50 | -0,40 | 49 | Graph16 |
| n eleven months | -0,30 | -0,80 | 0,10 | 47 | Graph17 |
| n twenty three months forward | 0,10 | -0,40 | 1,00 | 47 | Graph18 |
| 04.5-Year BCP (%) (*) | 0,10 | 0,40 | 1,00 | 7/ | Grapitio |
| In two months | 1,80 | 1,40 | 2,10 | 49 | Graph19 |
| n eleven months | 2,30 | 1,70 | 2,80 | 47 | Graph20 |
| In twenty three months forward | 2,90 | 2,30 | 3,50 | 47 | Graph21 |
| 05.Exchange Rate (CH \$ per US\$ 1) (*) | 2,30 | 2,30 | 3,30 | 7/ | Graphizi |
| In two months | 780 | 756 | 818 | 57 | Graph22 |
| n eleven months | 760 | 720 | 800 | 56 | Graph23 |
| n twenty three months forward | 740,00 | 700,00 | 800,00 | 55 | Graph24 |
| 06.IMACEC (Monthly Activity Index) | 740,00 | 700,00 | 000,00 | 33 | Grapriz4 |
| One month ago | -15,50 | -20,00 | -10,00 | 57 | Graph25 |
| 07.IMACEC No Mining (monthly activity index) | -15,50 | -20,00 | -10,00 | 57 | Graprizs |
| One month ago | -17,00 | -22,00 | -10,00 | 47 | Graph26 |
| 08.GDP (12-month change) | -17,00 | -22,00 | -10,00 | 4/ | Graprizo |
| Within calendar quarter of the survey | -13,00 | -16,50 | -5,00 | 55 | Graph27 |
| Year 2020 | -4,80 | -7,60 | -3,20 | 56 | Graph28 |
| Year 2021 | 3,80 | 2,00 | 5,00 | 55 | Graph29 |
| Year 2022 | 3,20 | 2,00 | 4,00 | 55 | Graph30 |
| 09.GDP No Mining (12-month change) | 3,20 | 2,30 | 4,00 | JI | Gгарп30 |
| Within calendar quarter of the survey | 12.00 | 19.40 | E E0 | 47 | Graph31 |
| Year 2020 | -13,90 -5,00 | -18,40 -6,70 | -5,50 -2,00 | 47 | Graph32 |
| Year 2020 Year 2021 | 4,00 | 2,00 | 6,00 | 47 | Graph33 |
| | | | | | |
| Year 2022 | 3,10 | 2,30 | 4,00 | 45 | Graph34 |
| 10.HFC including NPO (12-month change) (**) | F 00 | 0.20 | 0.00 | 47 | Curu h 25 |
| Year 2020 | -5,00 | -8,20 | -0,80 | 47 | Graph35 |
| Year 2021 | 3,60 | 2,00 | 6,00 | 47 | Graph36 |
| 11.GFCF (12-month change) (**) | 40.00 | 47.00 | 2.50 | 47 | 0 - 12- |
| Year 2020 | -10,00 | -17,80 | -2,50 | 47 | Graph37 |
| Year 2021 | 5,00 | 2,00 | 12,00 | 47 | Graph38 |

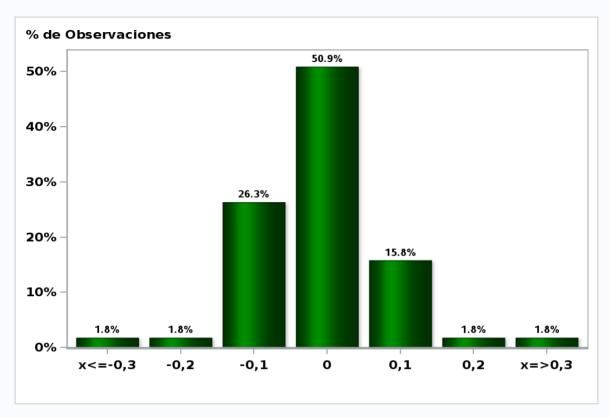
^(*) End of the month.

Monthly survey of selected academics, consultants, and executives or advisors of financial institutions and corporations. It is completed the day after the publication of the CPI and it is published the day after its reception, at 8:30 hrs. approximately(www.bcentral.cl, Statistics section, Economic Surveys, Website: https://www.bcentral.cl/en/areas/economic-surveys)

The survey period comprises the week prior to publication

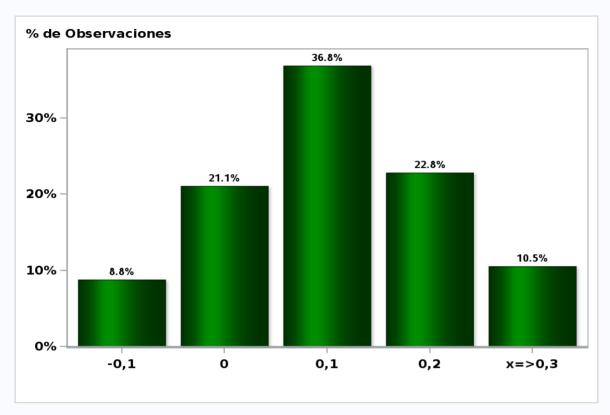
Monthly Survey On Expectations June 2020 Inflation current month (monthly change)

Answers: 57 Median: 0%



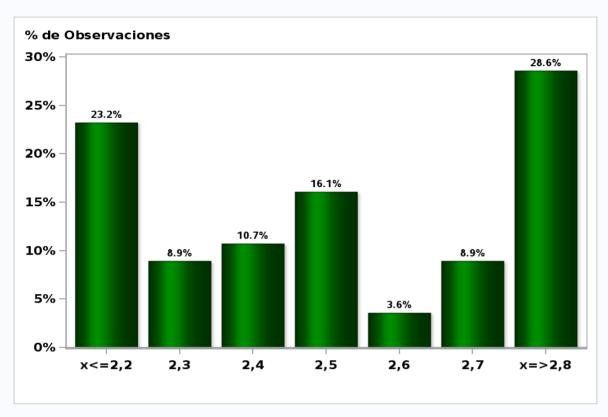
Monthly Survey On Expectations June 2020 Inflation next month (monthly change)

Answers: 57 Median: 0,1%



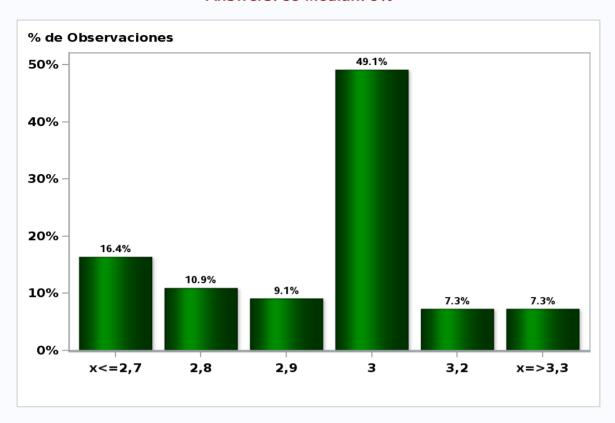
Monthly Survey On Expectations June 2020 Inflation in eleven months (12-month change)

Answers: 56 Median: 2,5%



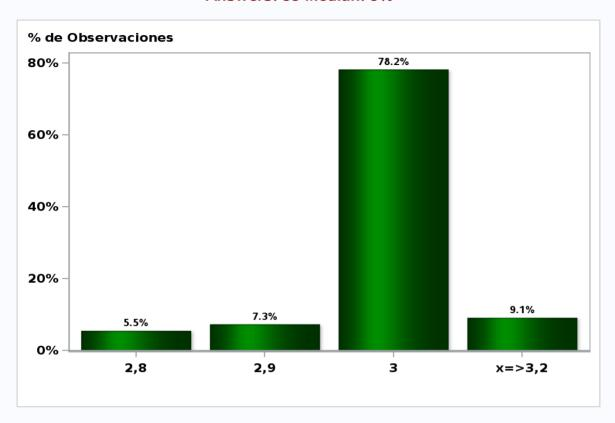
Monthly Survey On Expectations June 2020 Inflation in twenty three months (12-month change)

Answers: 55 Median: 3%



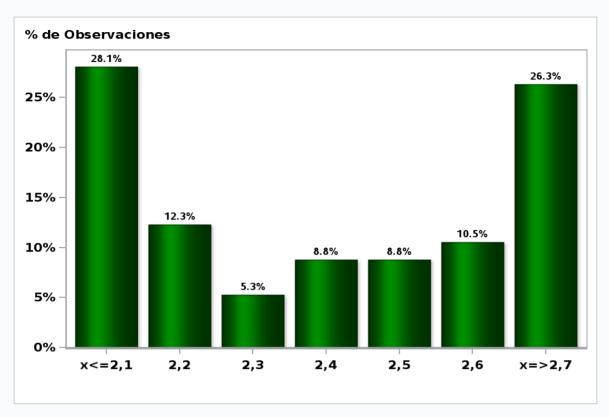
Monthly Survey On Expectations June 2020 Inflation in thirty five months (12-month change)

Answers: 55 Median: 3%



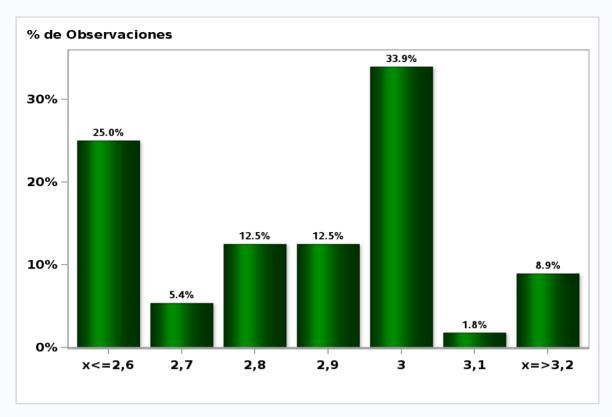
Monthly Survey On Expectations June 2020 Inflation december 2020 (12-month change)

Answers: 57 Median: 2,4%



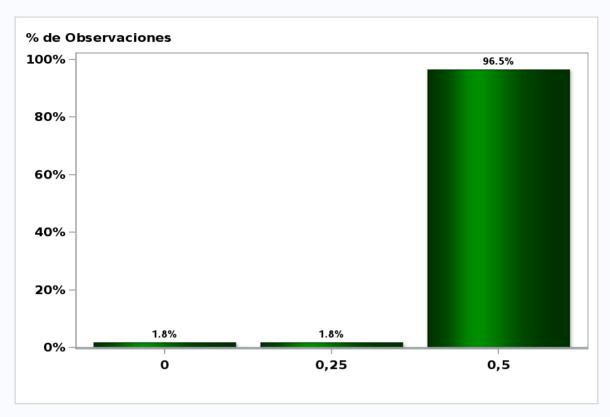
Monthly Survey On Expectations June 2020 Inflation december 2021 (12-month change)

Answers: 56 Median: 2,9%



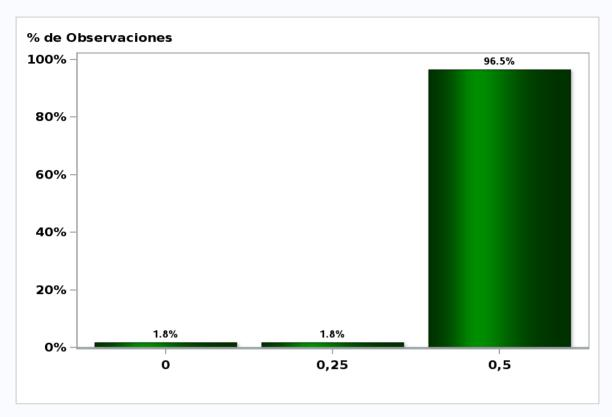
Monthly Survey On Expectations June 2020 Monetary Policy rate target following meeting

Answers: 57 Median: 0,5%



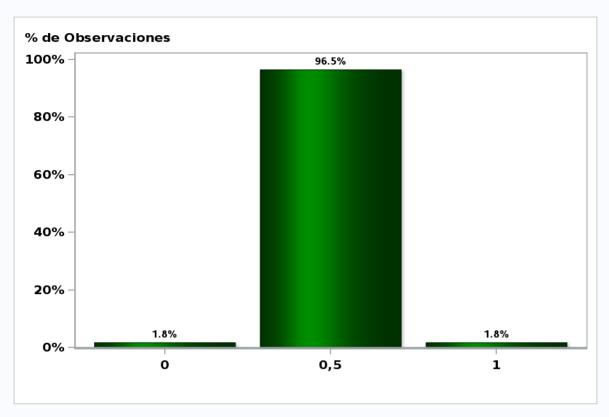
Monthly Survey On Expectations June 2020 Monetary Policy rate target second following meeting

Answers: 57 Median: 0,5%



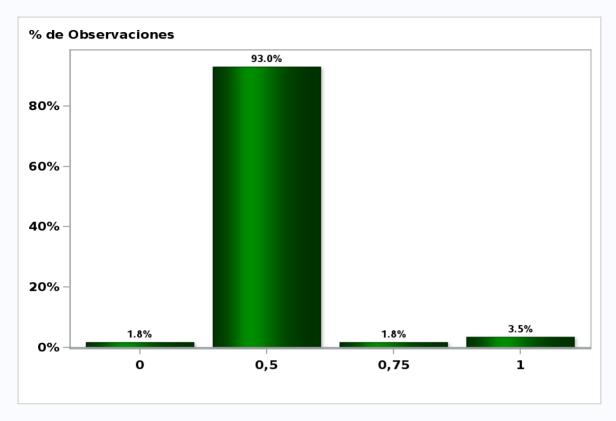
Monthly Survey On Expectations June 2020 Monetary Policy rate target In five months

Answers: 57 Median: 0,5%



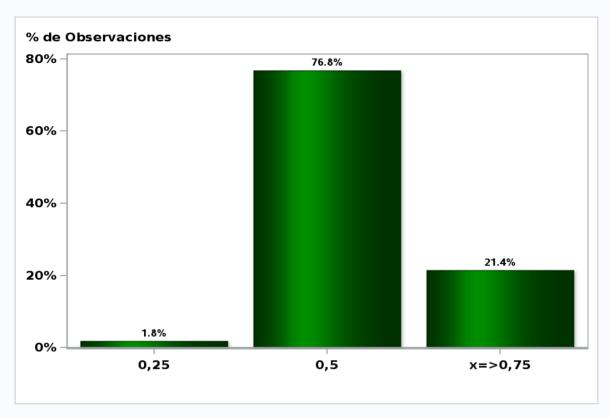
Monthly Survey On Expectations June 2020 Monetary Policy rate target december 2020

Answers: 57 Median: 0,5%



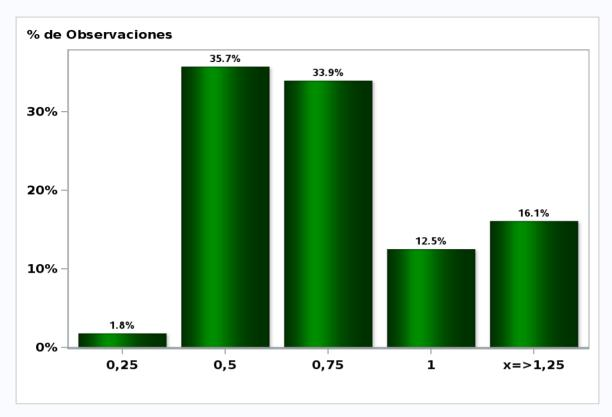
Monthly Survey On Expectations June 2020 Monetary Policy rate target in eleven months

Answers: 56 Median: 0,5%



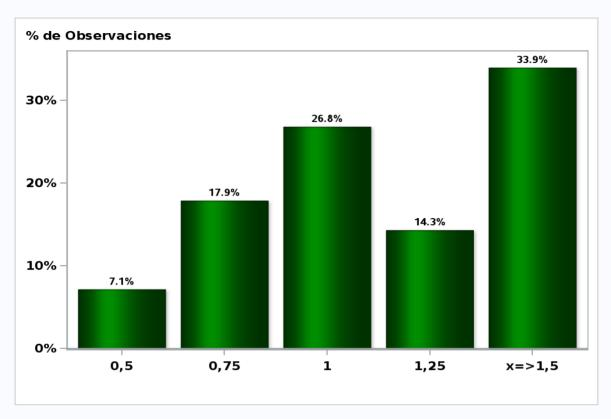
Monthly Survey On Expectations June 2020 Monetary Policy rate target in seventeen months

Answers: 56 Median: 0,75%



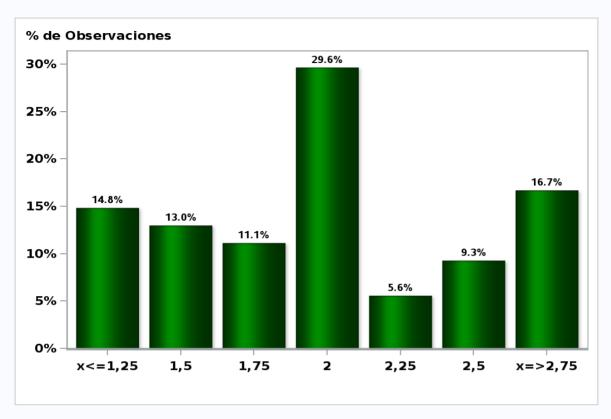
Monthly Survey On Expectations June 2020 Monetary Policy rate target in twenty three months

Answers: 56 Median: 1%



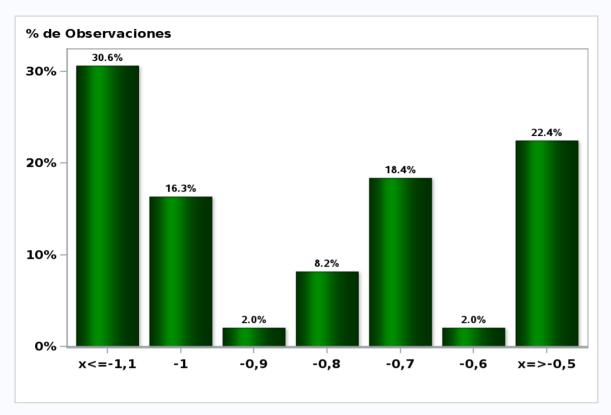
Monthly Survey On Expectations June 2020 Monetary Policy rate target in thirty five months

Answers: 54 Median: 2%



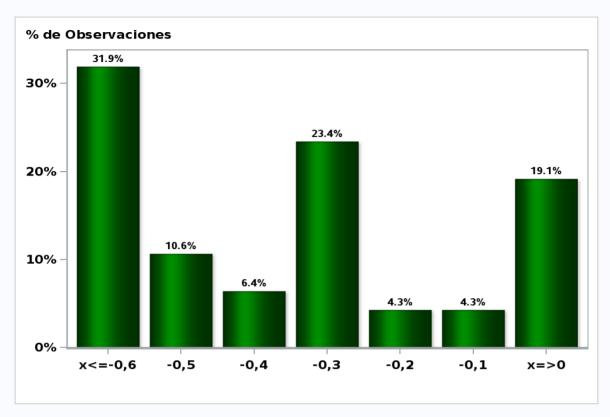
Monthly Survey On Expectations June 2020 5-Year BCU In two months

Answers: 49 Median: -0,8%



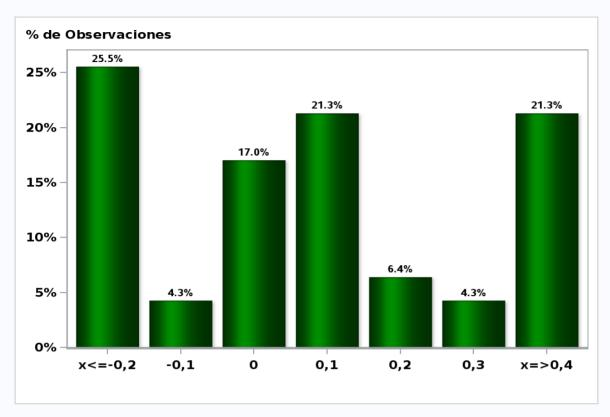
Monthly Survey On Expectations June 2020 5-Year BCU in eleven months

Answers: 47 Median: -0,3%



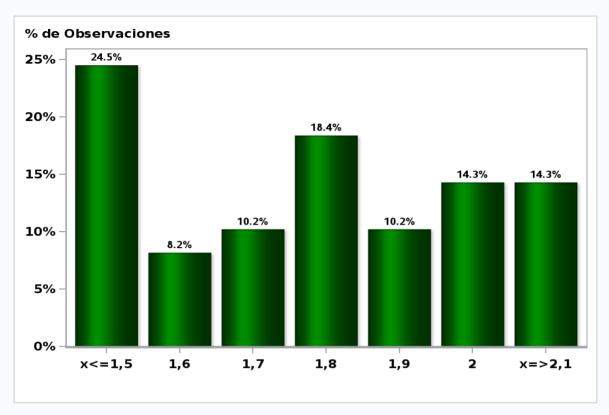
Monthly Survey On Expectations June 2020 5-Year BCU in twenty three months forward

Answers: 47 Median: 0,1%



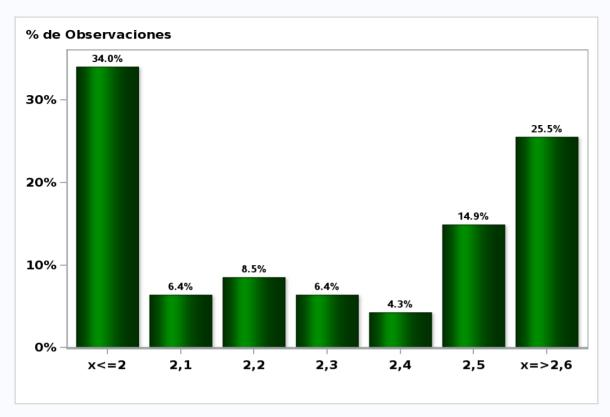
Monthly Survey On Expectations June 2020 5-Year BCP in two months

Answers: 49 Median: 1,8%



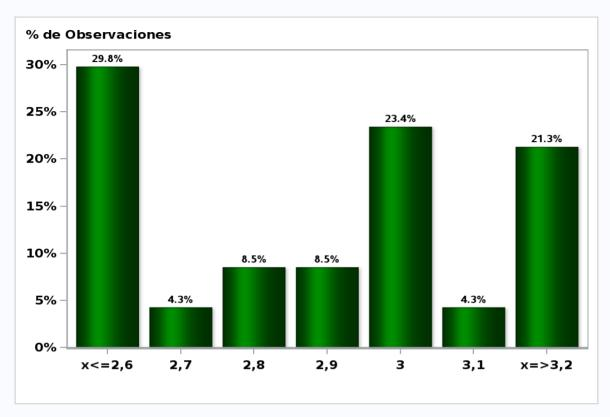
Monthly Survey On Expectations June 2020 5-Year BCP in eleven months

Answers: 47 Median: 2,3%



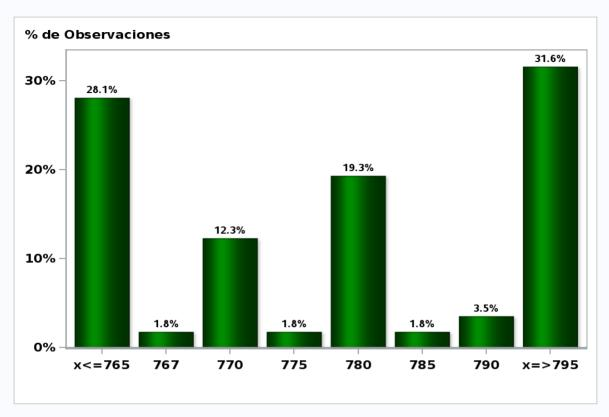
Monthly Survey On Expectations June 2020 5-Year BCP in twenty three months forward

Answers: 47 Median: 2,9%



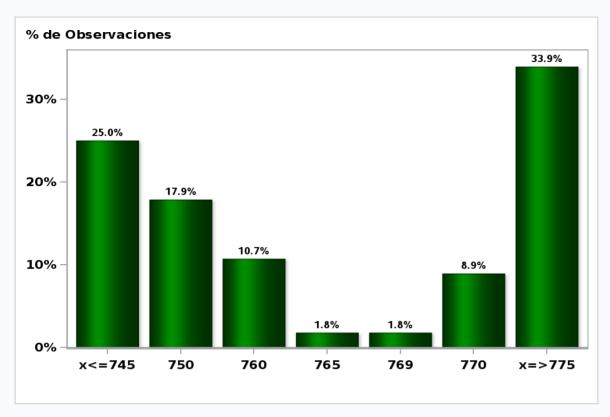
Monthly Survey On Expectations June 2020 Exchange Rate in two months (CH \$ per US\$)

Answers: 57 Median: \$780



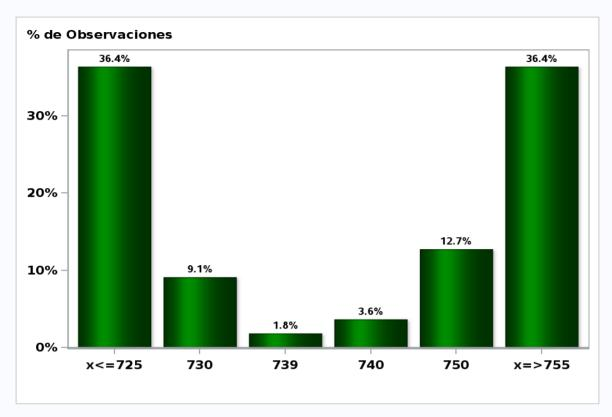
Monthly Survey On Expectations June 2020 Exchange Rate in eleven months (CH \$ per US\$)

Answers: 56 Median: \$760



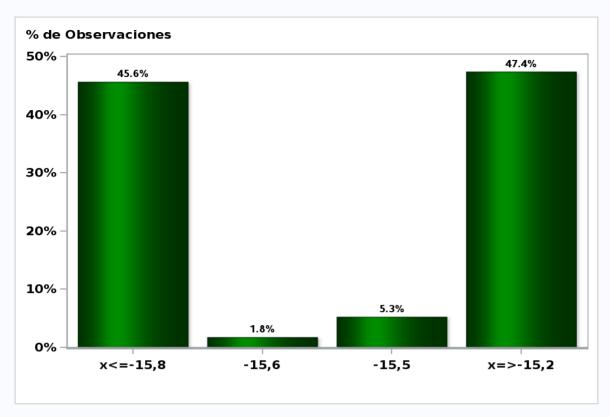
Monthly Survey On Expectations June 2020 Exchange Rate in twenty three months forward (CH \$ per US\$)

Answers: 55 Median: \$740



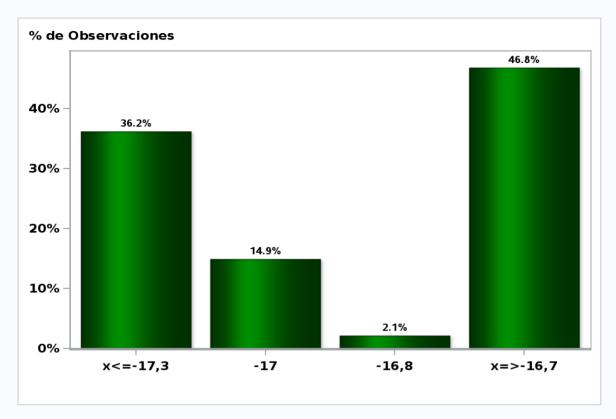
Monthly Survey On Expectations June 2020 IMACEC (Monthly Activity Index) one month ago

Answers: 57 Median: -15,5%



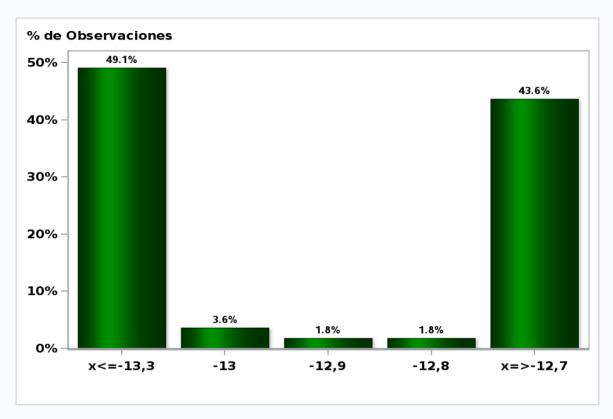
Monthly Survey On Expectations June 2020 IMACEC No Mining (Monthly Activity Index) one month ago

Answers: 47 Median: -17%



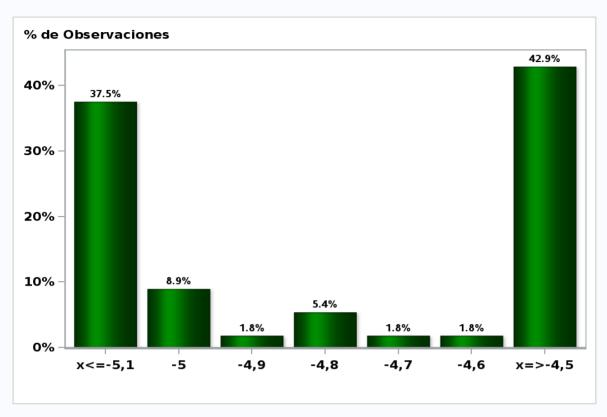
Monthly Survey On Expectations June 2020 GDP within calendar quarter of the survey

Answers: 55 Median: -13%



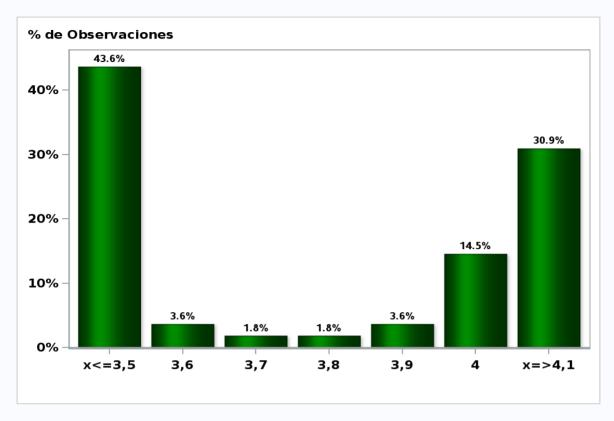
Monthly Survey On Expectations June 2020 GDP year 2020 (12-month change)

Answers: 56 Median: -4,8%



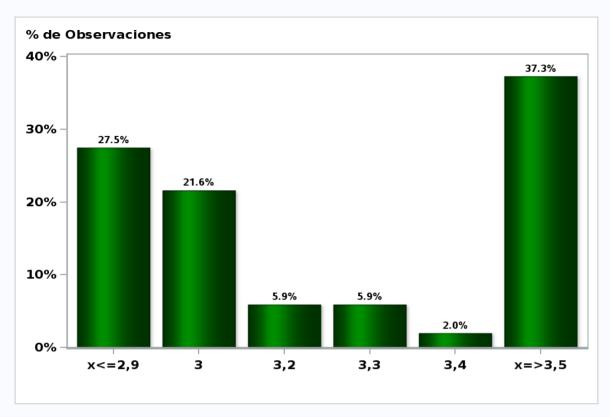
Monthly Survey On Expectations June 2020 GDP year 2021 (12-month change)

Answers: 55 Median: 3,8%



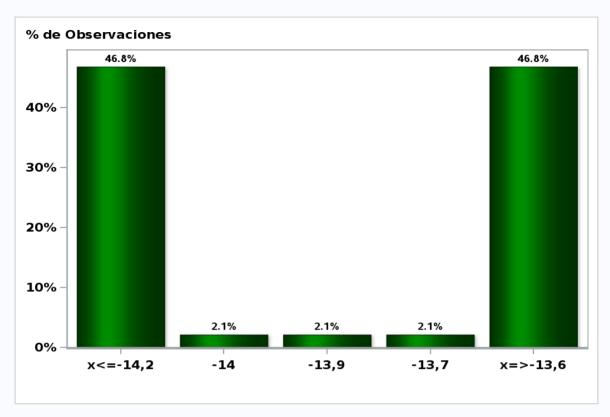
Monthly Survey On Expectations June 2020 GDP year 2022 (12-month change)

Answers: 51 Median: 3,2%



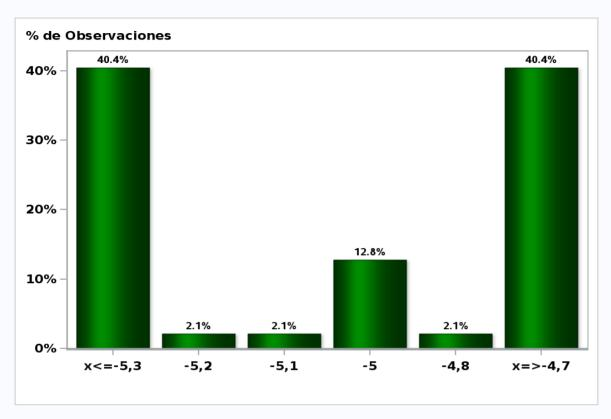
Monthly Survey On Expectations June 2020 GDP No Mining within calendar quarter of the survey

Answers: 47 Median: -13,9%



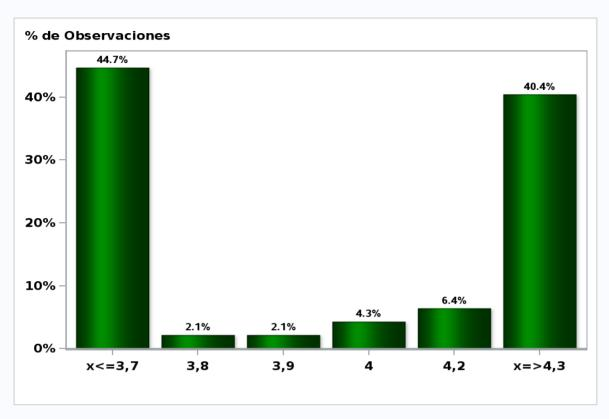
Monthly Survey On Expectations June 2020 GDP No Mining year 2020 (12-month change)

Answers: 47 Median: -5%



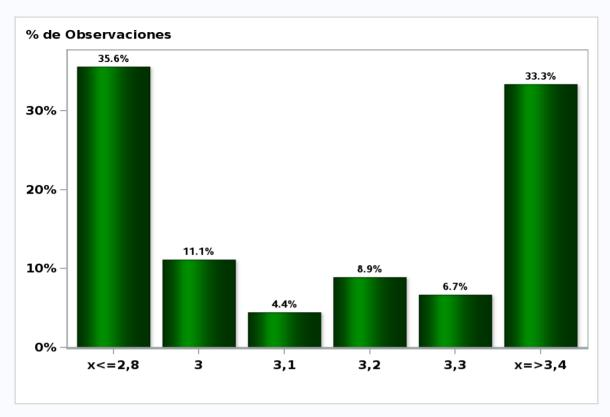
Monthly Survey On Expectations June 2020 GDP No Mining year 2021 (12-month change)

Answers: 47 Median: 4%



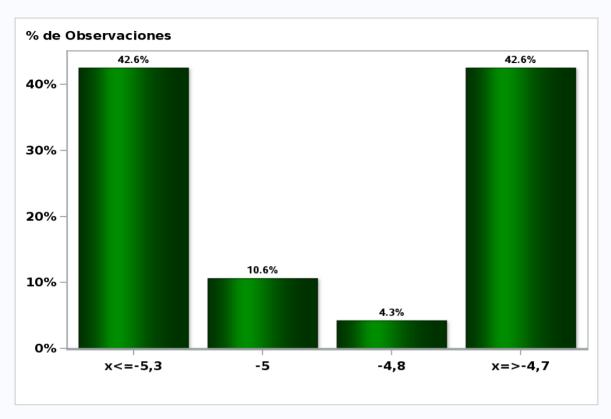
Monthly Survey On Expectations June 2020 GDP No Mining year 2022 (12-month change)

Answers: 45 Median: 3,1%



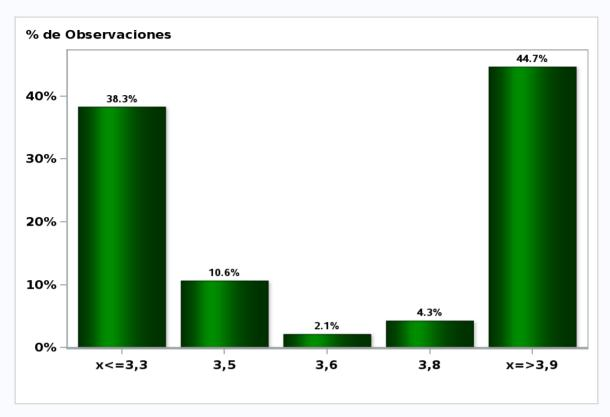
Monthly Survey On Expectations June 2020 HFC including NPO year 2020 (12-month change)

Answers: 47 Median: -5%



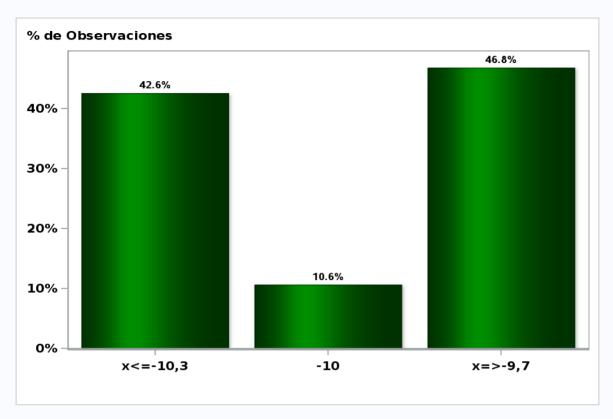
Monthly Survey On Expectations June 2020 HFC including NPO year 2021 (12-month change)

Answers: 47 Median: 3,6%



Monthly Survey On Expectations June 2020 GFCF year 2020 (12-month change)

Answers: 47 Median: -10%



Monthly Survey On Expectations June 2020 GFCF year 2021 (12-month change)

Answers: 47 Median: 5%

