MONTHLY SURVEY ON EXPECTATIONS November 2019

Sent on: 5 November 2019

Deadline for responses: 11 November 2019

Variable	Median	Decile 1	Decile 9	Answers	Graph
01.Inflation (% change)					_
Current month (monthly change)	0,00	-0,10	0,20	51	Graph1
Next month (monthly change)	0,10	0,00	0,30	51	Graph2
In eleven months (12-month change)	2,70	2,30	3,00	51	Graph3
In twenty three months (12-month change)	3,00	2,70	3,00	51	Graph4
December 2020 (12-month change)	2,80	2,50	3,10	51	Graph5
December 2021 (12-month change)	3,00	2,80	3,00	50	Graph6
02.Monetary Policy rate target (%) (*)					
Following meeting	1,50	1,25	1,75	51	Graph7
Second following meeting	1,50	1,25	1,75	51	Graph8
In five months	1,25	1,00	1,75	51	Graph9
December 2020	1,50	1,00	1,75	51	Graph10
In eleven months	1,50	1,00	1,75	51	Graph11
In seventeen months	1,50	1,25	2,00	50	Graph12
In twenty three months	2,00	1,50	2,50	50	Graph13
03.5-Year BCU (%) (*)					
In two months	-0,20	-0,50	0,10	44	Graph14
In eleven months	0,20	-0,40	0,50	44	Graph15
In twenty three months forward	0,40	0,00	1,00	44	Graph16
04.5-Year BCP (%) (*)		· · · ·	· · · ·		
In two months	2,60	2,20	3,00	44	Graph17
In eleven months	2,90	2,10	3,20	44	Graph18
In twenty three months forward	3,20	2,50	3,60	44	Graph19
05.Exchange Rate (CH \$ per US\$ 1) (*)					
In two months	734	705	765	50	Graph20
In eleven months	720	685	750	50	Graph21
In twenty three months forward	700	650	750	49	Graph22
06.IMACEC (Monthly Activity Index)					
One month ago	-0,40	-1,50	1,20	50	Graph23
07.IMACEC No Mining (monthly activity index)					
One month ago	-0,30	-1,10	2,00	42	Graph24
08.GDP (12-month change)					
Within calendar quarter of the survey	0,90	-0,30	1,90	51	Graph25
Year 2019	1,90	1,70	2,20	51	Graph26
Year 2020	2,30	1,60	2,80	51	Graph27
Year 2021	2,80	2,00	3,30	48	Graph28
09.GDP No Mining (12-month change)					•
Within calendar quarter of the survey	1,00	-0,40	2,10	41	Graph29
Year 2019	2,10	1,80	2,50	41	Graph30
Year 2020	2,50	1,80	3,00	41	Graph31
Year 2021	2,80	2,20	3,60	39	Graph32

Monthly survey of selected academics, consultants, and executives or advisors of financial institutions and corporations. It is completed the day after the publication of the CPI and it is published the day after its reception, at 8:30 hrs. approximately(www.bcentral.cl, Statistics section, Economic Surveys, Website: http://www.bcentral.cl/en/web/central-bank-of-chile/economic-expectations)
The survey period comprises the week prior to publication

MONTHLY SURVEY ON EXPECTATIONS November 2019

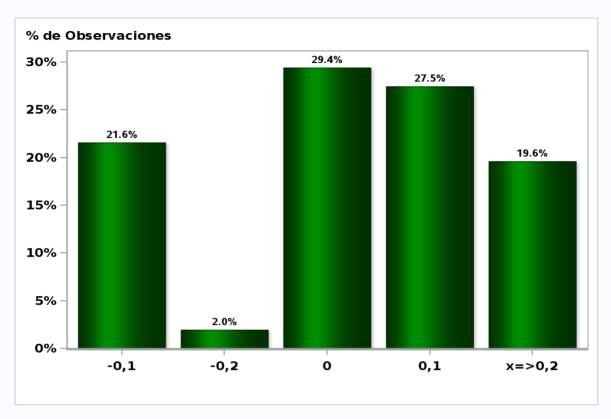
Sent on: 5 November 2019

Deadline for responses: 11 November 2019

Series on probationary period					
Variable	Median	Decile 1	Decile 9	Answers	Graph
01.Inflation (% change)					
In thirty five months (12-month change)	3,00	2,80	3,00	49	Graph33
02.Monetary Policy rate target (%) (*)					
In thirty five months	2,50	2,00	3,00	50	Graph34
03.HFC including NPO (12-month change) (**)					
Year 2019	2,30	1,70	3,50	42	Graph35
Year 2020	2,50	1,80	3,50	42	Graph36
04.GFCF (12-month change) (**)					
Year 2019	3,20	1,00	4,30	43	Graph37
Year 2020	2,50	0,50	4,30	42	Graph38
05.Structural Parameters - average years 2022-2026	(**)				
Inflation (12-month change)	3,00	2,80	3,00	45	Graph39
Monetary Policy rate target	3,00	2,25	3,75	43	Graph40
Exchange Rate (12-month change)	0,00	-3,30	1,50	40	Graph41
GDP (12-month change) (**) Series on probationary period.	3,00	2,50	3,40	45	Graph42

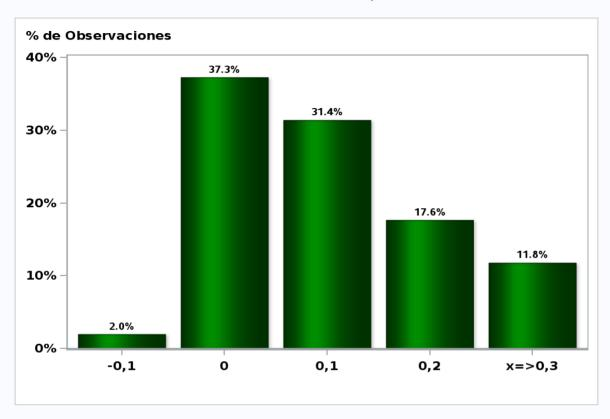
Monthly Survey On Expectations November 2019 Inflation current month (monthly change)

Answers: 51 Median: 0%



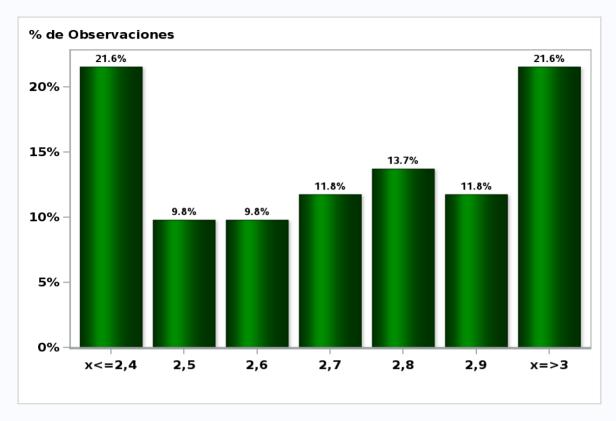
Monthly Survey On Expectations November 2019 Inflation next month (monthly change)

Answers: 51 Median: 0,1%



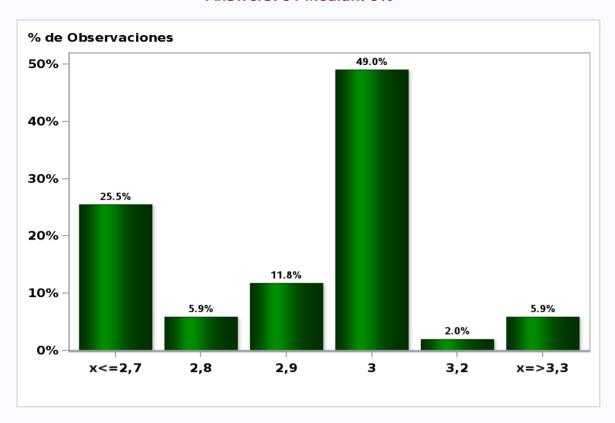
Monthly Survey On Expectations November 2019 Inflation in eleven months (12-month change)

Answers: 51 Median: 2,7%



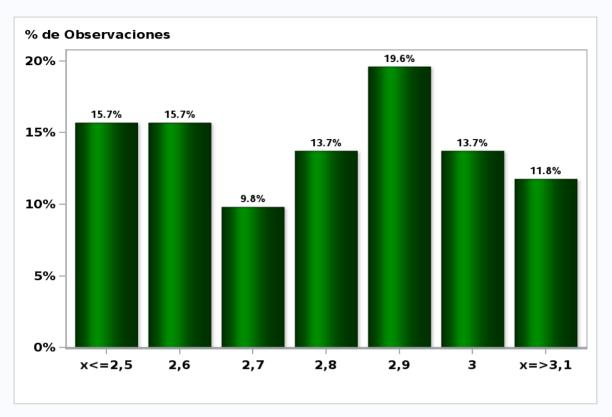
Monthly Survey On Expectations November 2019 Inflation in twenty three months (12-month change)

Answers: 51 Median: 3%



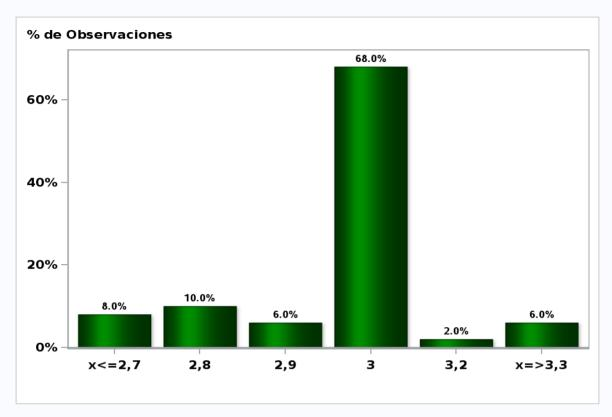
Monthly Survey On Expectations November 2019 Inflation december 2020 (12-month change)

Answers: 51 Median: 2,8%



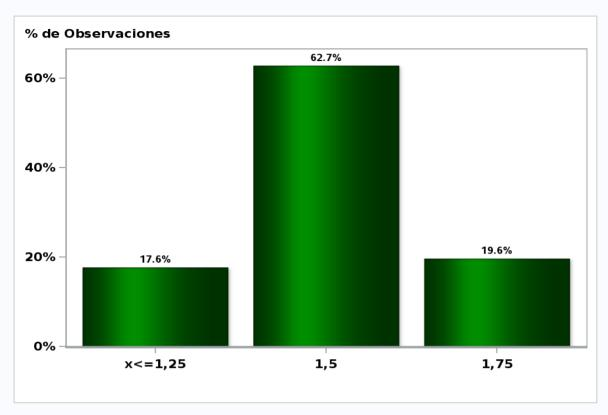
Monthly Survey On Expectations November 2019 Inflation december 2021 (12-month change)

Answers: 50 Median: 3%



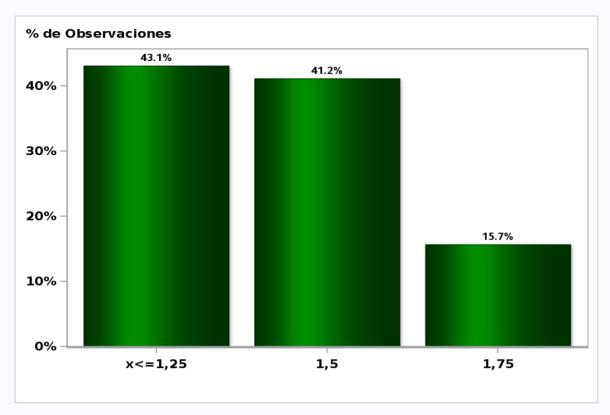
Monthly Survey On Expectations November 2019 Monetary Policy rate target following meeting

Answers: 51 Median: 1,5%



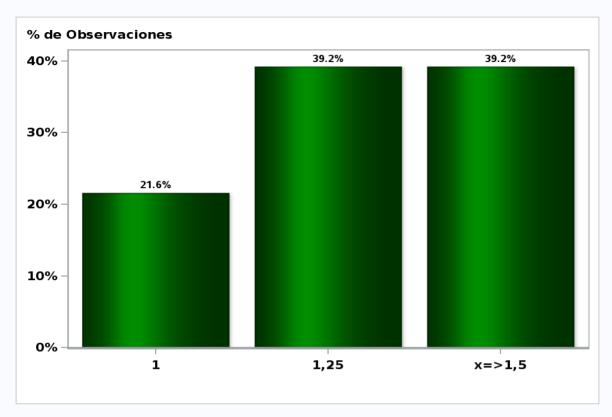
Monthly Survey On Expectations November 2019 Monetary Policy rate target second following meeting

Answers: 51 Median: 1,5%



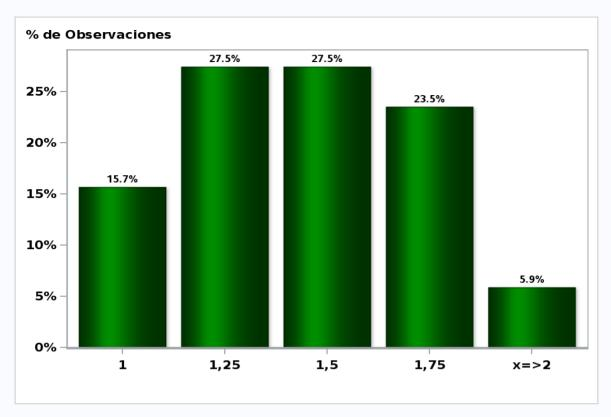
Monthly Survey On Expectations November 2019 Monetary Policy rate target In five months

Answers: 51 Median: 1,25%



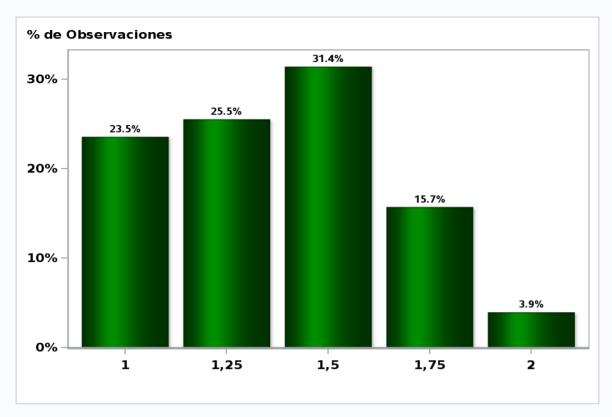
Monthly Survey On Expectations November 2019 Monetary Policy rate target december 2020

Answers: 51 Median: 1,5%



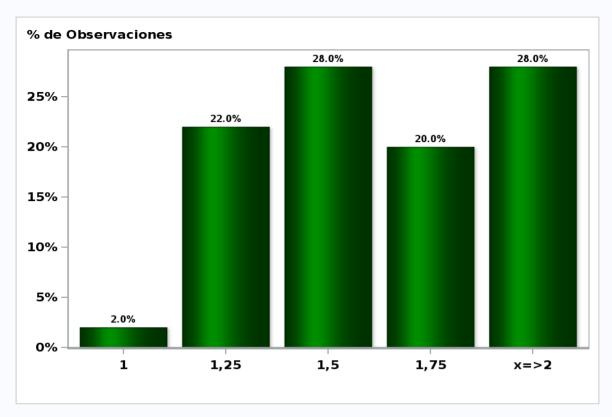
Monthly Survey On Expectations November 2019 Monetary Policy rate target in eleven months

Answers: 51 Median: 1,5%



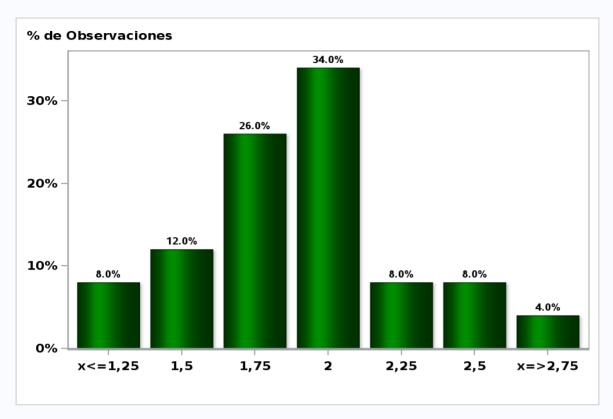
Monthly Survey On Expectations November 2019 Monetary Policy rate target in seventeen months

Answers: 50 Median: 1,5%



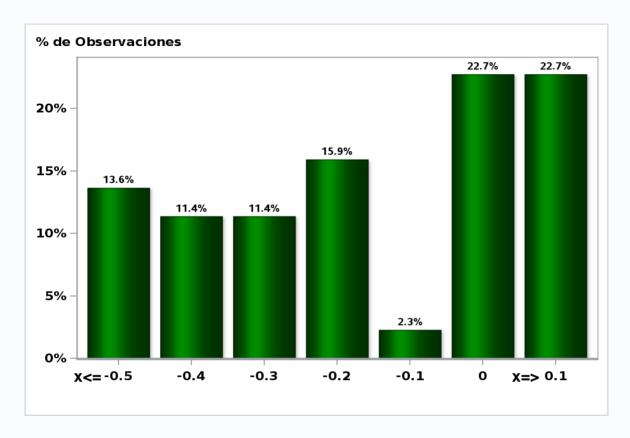
Monthly Survey On Expectations November 2019 Monetary Policy rate target in twenty three months

Answers: 50 Median: 2%



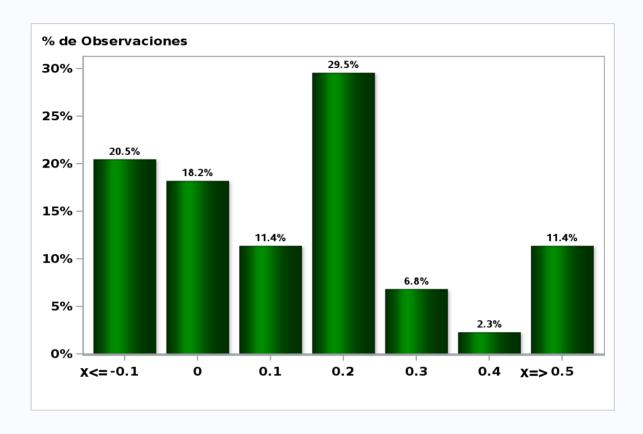
Monthly Survey On Expectations November 2019 5-Year BCU In two months

Answers: 44 Median: -0,2%



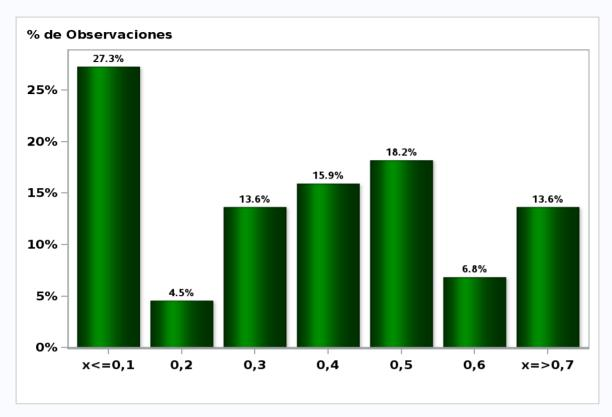
Monthly Survey On Expectations November 2019 5-Year BCU in eleven months

Answers: 44 Median: 0,2%



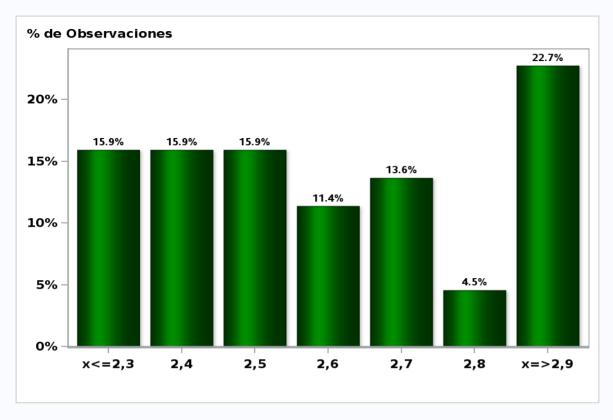
Monthly Survey On Expectations November 2019 5-Year BCU in twenty three months forward

Answers: 44 Median: 0,4%



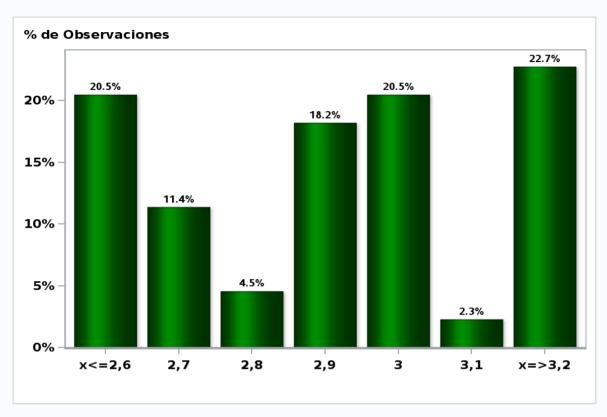
Monthly Survey On Expectations November 2019 5-Year BCP in two months

Answers: 44 Median: 2,6%



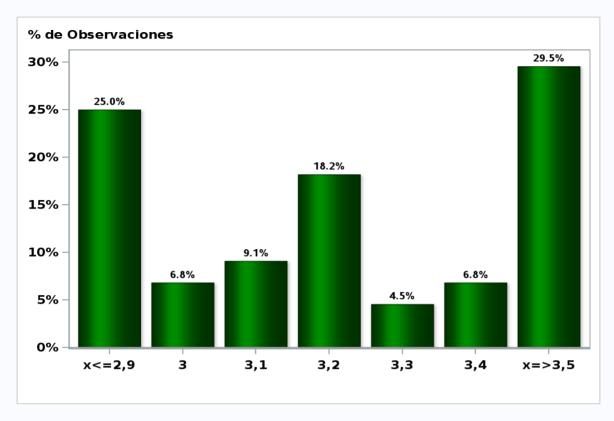
Monthly Survey On Expectations November 2019 5-Year BCP in eleven months

Answers: 44 Median: 2,9%



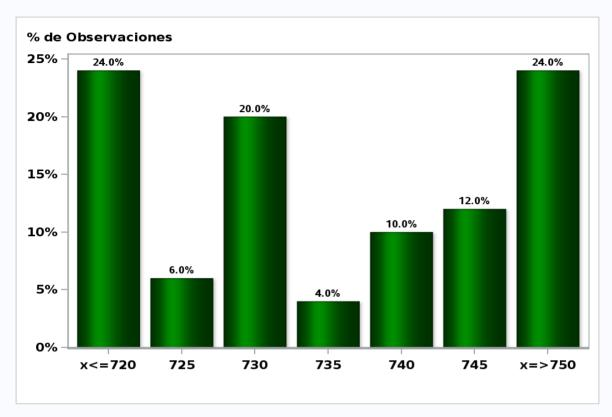
Monthly Survey On Expectations November 2019 5-Year BCP in twenty three months forward

Answers: 44 Median: 3,2%



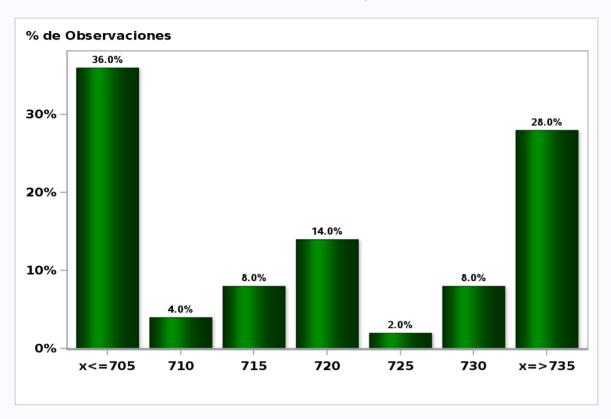
Monthly Survey On Expectations November 2019 Exchange Rate in two months (CH \$ per US\$)

Answers: 50 Median: \$734



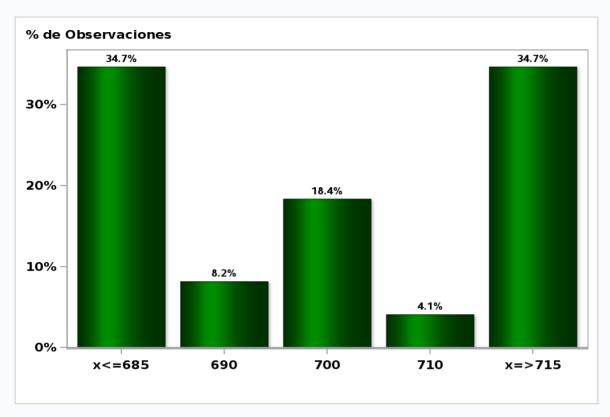
Monthly Survey On Expectations November 2019 Exchange Rate in eleven months (CH \$ per US\$)

Answers: 50 Median: \$720



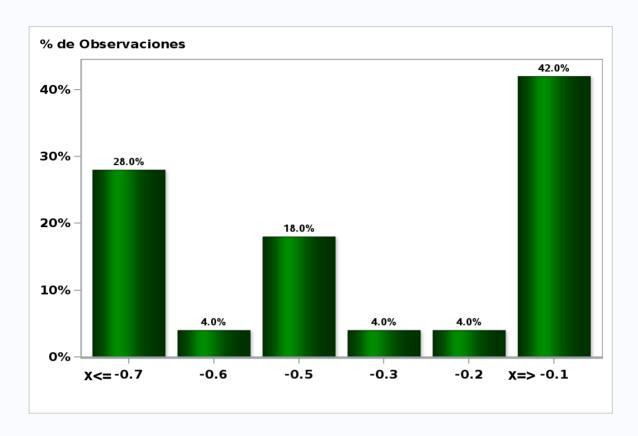
Monthly Survey On Expectations November 2019 Exchange Rate in twenty three months forward (CH \$ per US\$)

Answers: 49 Median: \$700



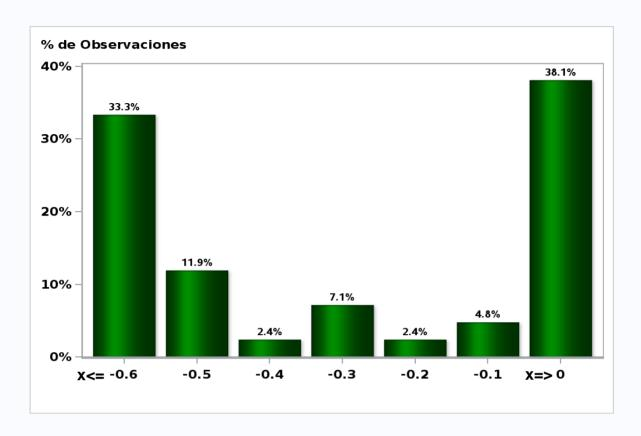
Monthly Survey On Expectations November 2019 IMACEC (Monthly Activity Index) one month ago

Answers: 50 Median: -0,4%



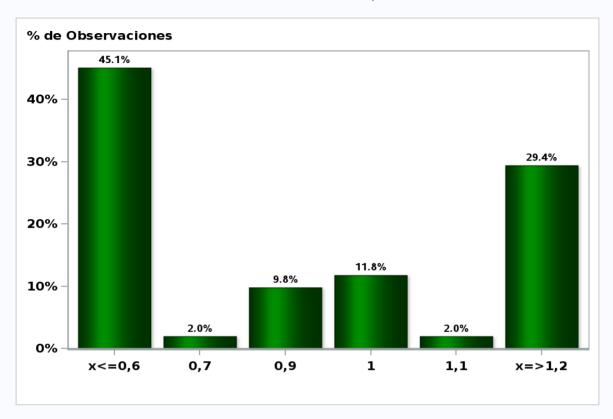
Monthly Survey On Expectations November 2019 IMACEC No Mining (Monthly Activity Index) one month ago

Answers: 42 Median: -0,3%



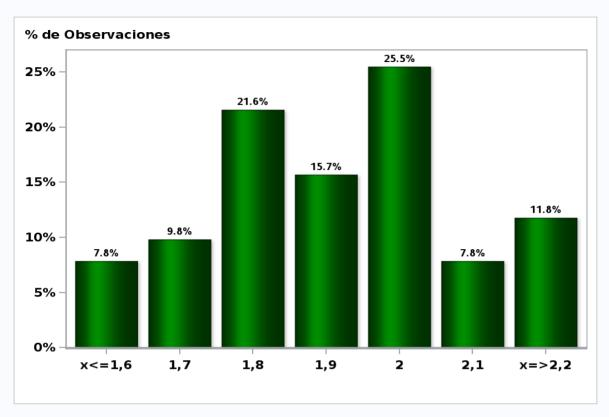
Monthly Survey On Expectations November 2019 GDP within calendar quarter of the survey

Answers: 51 Median: 0,9%



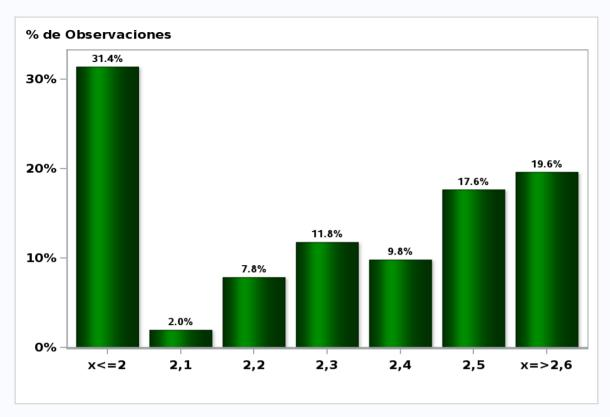
Monthly Survey On Expectations November 2019 GDP year 2019 (12-month change)

Answers: 51 Median: 1,9%



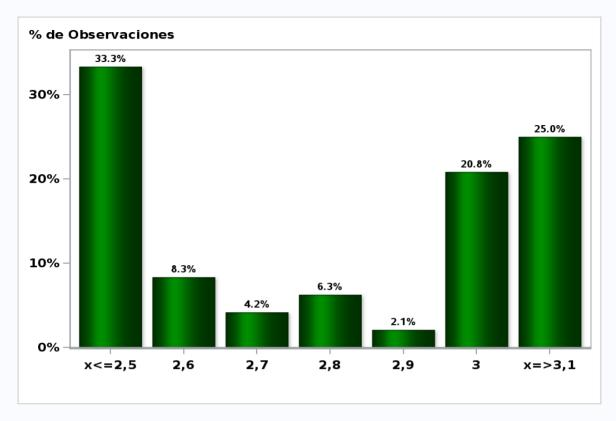
Monthly Survey On Expectations November 2019 GDP year 2020 (12-month change)

Answers: 51 Median: 2,3%



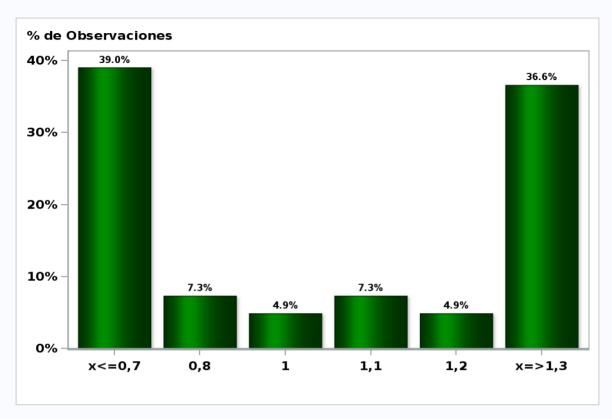
Monthly Survey On Expectations November 2019 GDP year 2021 (12-month change)

Answers: 48 Median: 2,8%



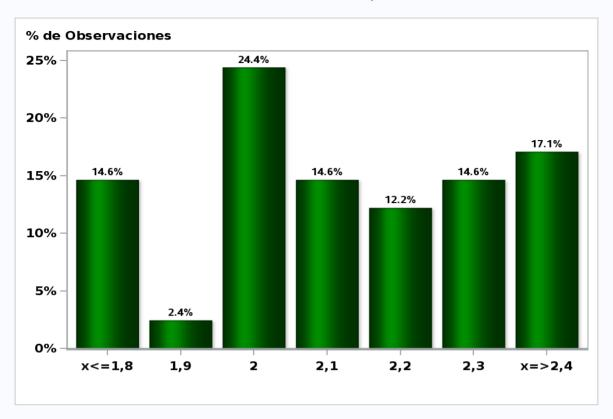
Monthly Survey On Expectations November 2019 GDP No Mining within calendar quarter of the survey

Answers: 41 Median: 1%



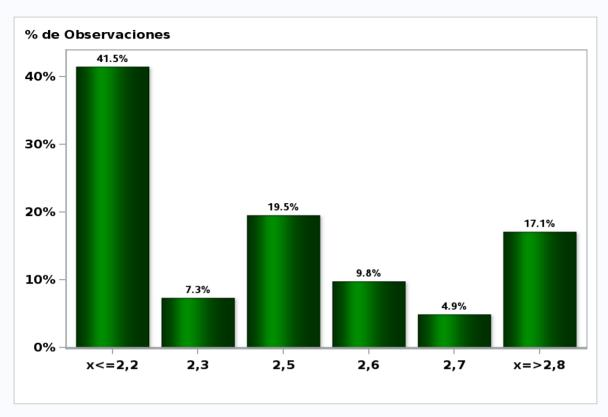
Monthly Survey On Expectations November 2019 GDP No Mining year 2019 (12-month change)

Answers: 41 Median: 2,1%



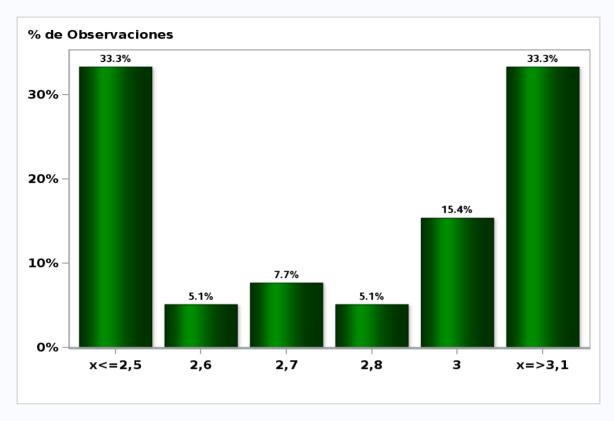
Monthly Survey On Expectations November 2019 GDP No Mining year 2020 (12-month change)

Answers: 41 Median: 2,5%



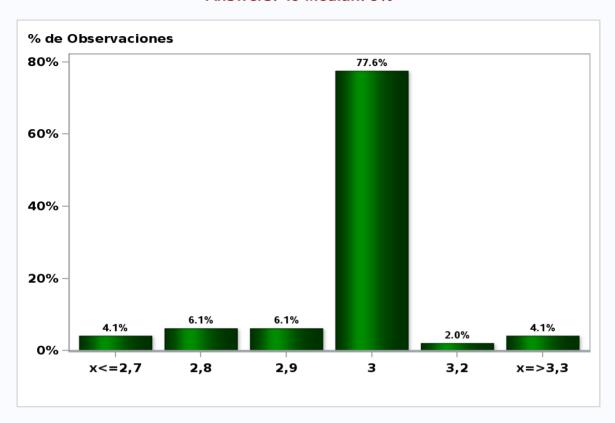
Monthly Survey On Expectations November 2019 GDP No Mining year 2021 (12-month change)

Answers: 39 Median: 2,8%



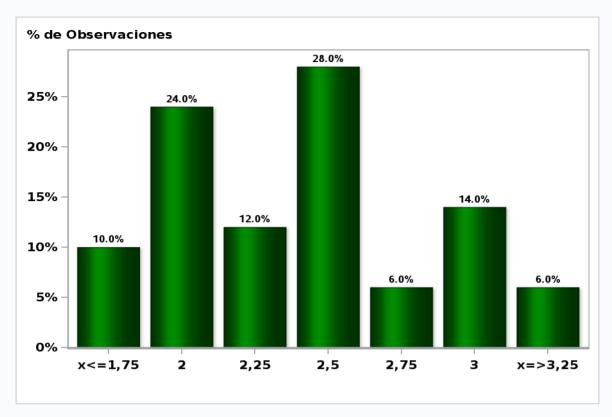
Monthly Survey On Expectations November 2019 Inflation in thirty five months (12-month change)

Answers: 49 Median: 3%



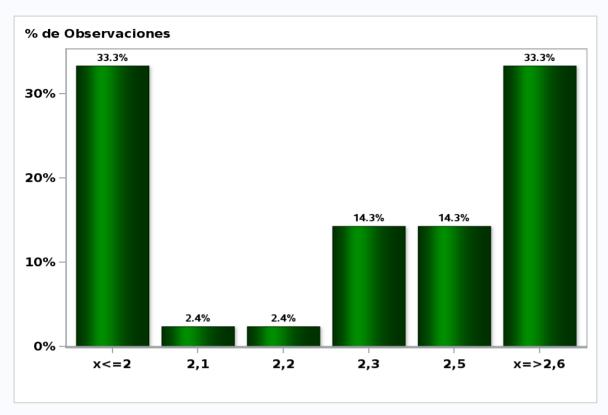
Monthly Survey On Expectations November 2019 Monetary Policy rate target in thirty five months

Answers: 50 Median: 2,5%



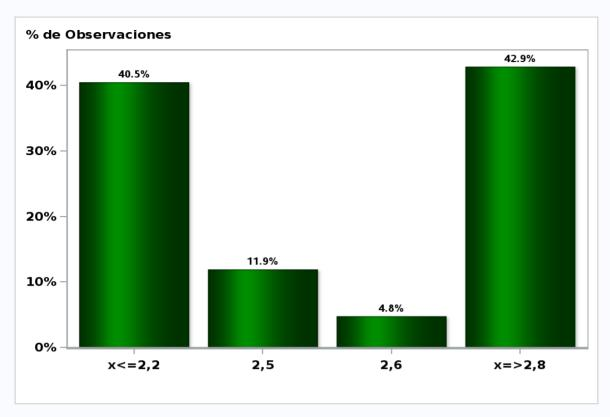
Monthly Survey On Expectations November 2019 HFC including NPO year 2019 (12-month change)

Answers: 42 Median: 2,3%



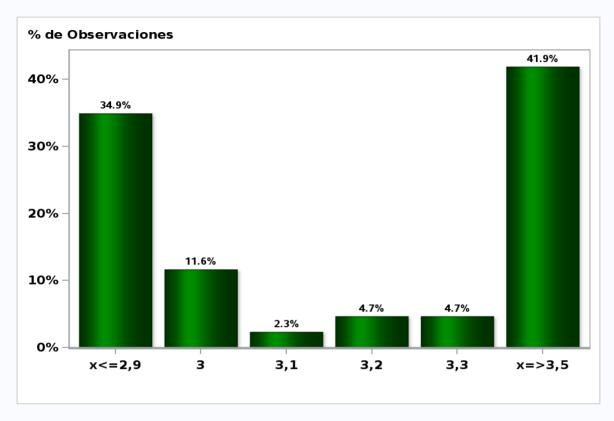
Monthly Survey On Expectations November 2019 HFC including NPO year 2020 (12-month change)

Answers: 42 Median: 2,5%



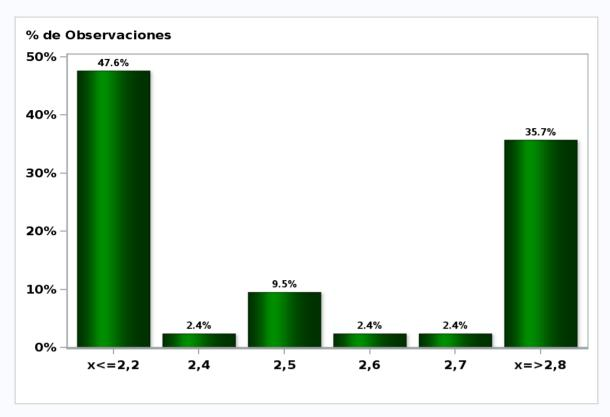
Monthly Survey On Expectations November 2019 GFCF year 2019 (12-month change)

Answers: 43 Median: 3,2%



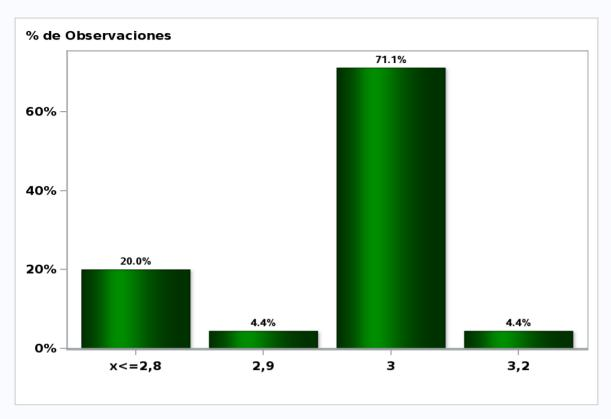
Monthly Survey On Expectations November 2019 GFCF year 2020 (12-month change)

Answers: 42 Median: 2,5%



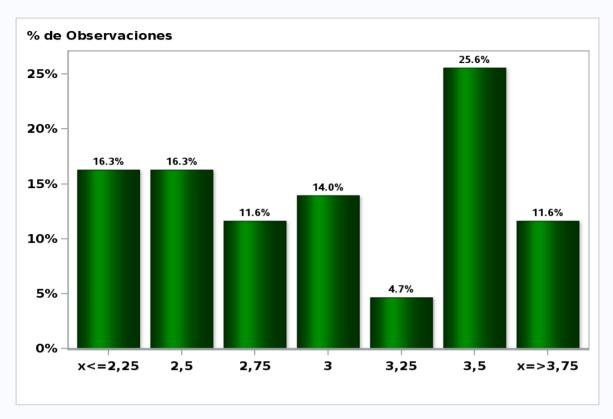
Monthly Survey On Expectations November 2019 Average Inflation years 2022-2026 (12-month change)

Answers: 45 Median: 3%



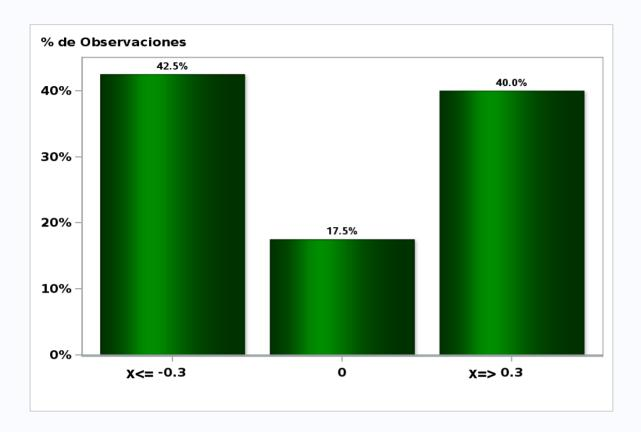
Monthly Survey On Expectations November 2019 Average Monetary Policy rate target years 2022-2026

Answers: 43 Median: 3%



Monthly Survey On Expectations November 2019 Average Exchange Rate years 2022-2026 (12-month change)

Answers: 40 Median: \$0



Monthly Survey On Expectations November 2019 Average GDP years 2022-2026 (12-month change)

Answers: 45 Median: 3%

