MONTHLY SURVEY ON EXPECTATIONS December 2018

Sent on: 4 December 2018

Deadline for responses: 10 December 2018

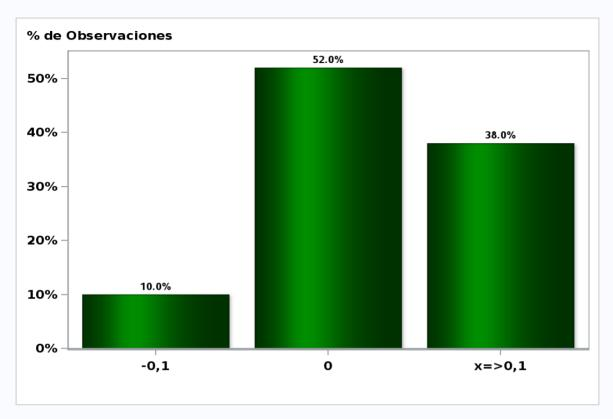
Variable	Median	Decile 1	Decile 9	Answers	Graph
1.Inflation (% change)					
Current month (monthly change)	0.00	-0.10	0.10	50	Graph1
Next month (monthly change)	0.20	0.10	0.30	50	Graph2
In eleven months (12-month change)	2.90	2.70	3.00	50	Graph3
In twenty three months (12-month change)	3.00	2.90	3.10	49	Graph4
December 2019 (12-month change)	2.90	2.70	3.00	50	Graph5
December 2020 (12-month change)	3.00	3.00	3.10	49	Graph6
2.Monetary Policy rate target (%) (*)					
Following meeting	3.00	2.75	3.00	51	Graph7
Second following meeting	3.00	3.00	3.00	51	Graph8
In five months	3.25	3.00	3.25	51	Graph9
December 2019	3.50	3.25	3.75	51	Graph10
In eleven months	3.50	3.25	3.50	51	Graph11
In seventeen months	3.75	3.50	4.25	50	Graph12
In twenty three months	4.00	3.50	4.50	50	Graph13
3.5-Year BCU (%) (*)					
In two months	1.30	1.20	1.50	47	Graph14
In eleven months	1.50	1.30	1.70	46	Graph15
In twenty three months forward	1.60	1.30	2.00	46	Graph16
4.5-Year BCP (%) (*)					
In two months	4.30	4.10	4.40	47	Graph17
In eleven months	4.40	4.20	4.70	46	Graph18
In twenty three months forward	4.60	4.30	5.00	45	Graph19
5.Exchange Rate (CH \$ per US\$ 1) (*)					
In two months	670	650	680	50	Graph20
In eleven months	660	625	680	50	Graph21
In twenty three months forward	650	605	680	50	Graph22
6.IMACEC (Monthly Activity Index)					
One month ago	2.70	2.00	4.10	49	Graph23
7.IMACEC No Mining (monthly activity index)					
One month ago	3.10	2.40	4.30	38	Graph24
8.GDP (12-month change)					
EWithin calendar quarter of the survey	3.30	3.00	3.70	49	Graph25
Year 2018	4.00	3.90	4.10	51	Graph26
Year 2019	3.60	3.30	3.80	51	Graph27
Year 2020	3.50	3.20	4.00	47	Graph28
9.GDP No Mining (12-month change)					
Within calendar quarter of the survey	3.70	3.20	4.20	37	Graph29
Year 2018	4.00	3.50	4.20	37	Graph30
Year 2019	3.70	3.50	4.00	36	Graph31
Year 2020	3.60	3.40	4.00	34	Graph32

Monthly survey of selected academics, consultants, and executives or advisors of financial institutions and corporations. It is completed the day after the publication of the CPI or IMACEC (Monthly activity index), whichever the last known, and it is published the day after its reception, at 8:30 hrs. approximately (www.bcentral.cl, Statistics section, Economic Surveys, Website: http://www.bcentral.cl/en/web/central-bank-of-chile/economic-expectations)

The sample size of surveyed analysts was increased since April 2011.

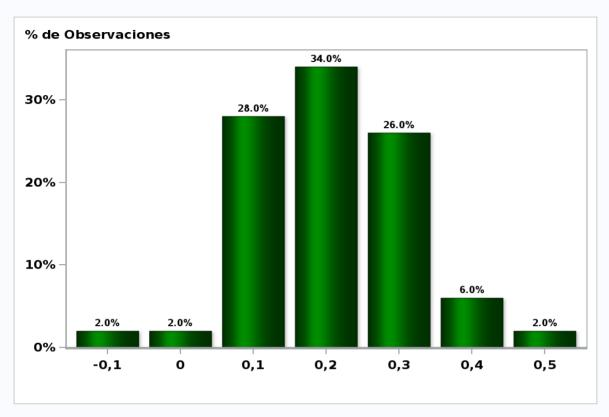
Monthly Survey On Expectations December 2018 Inflation current month (monthly change)

Answers: 50 Median: 0%



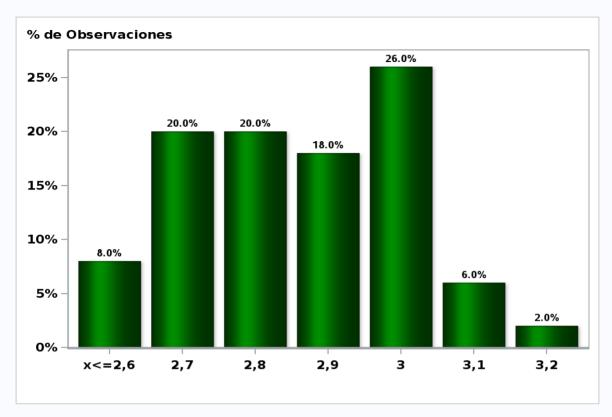
Monthly Survey On Expectations December 2018 Inflation next month (monthly change)

Answers: 50 Median: 0,2%



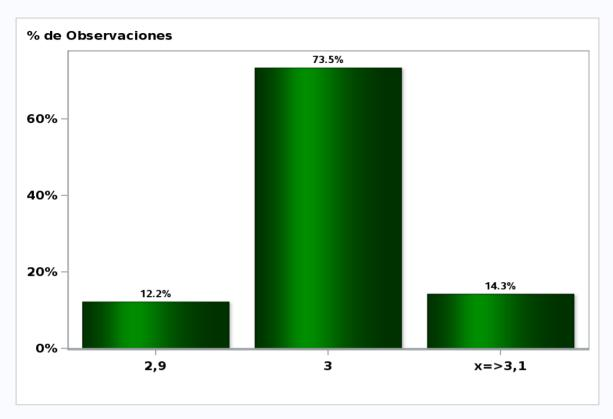
Monthly Survey On Expectations December 2018 Inflation in eleven months (12-month change)

Answers: 50 Median: 2,9%



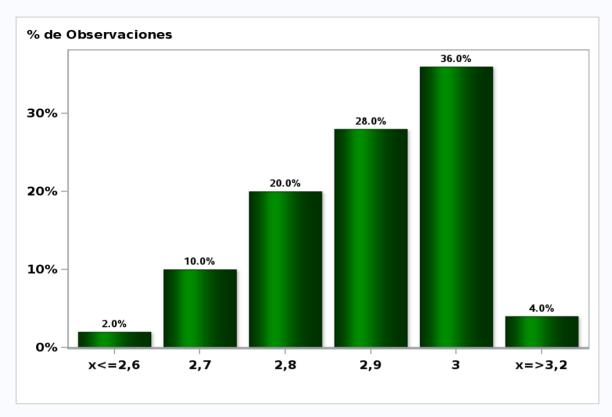
Monthly Survey On Expectations December 2018 Inflation in twenty three months (12-month change)

Answers: 49 Median: 3%



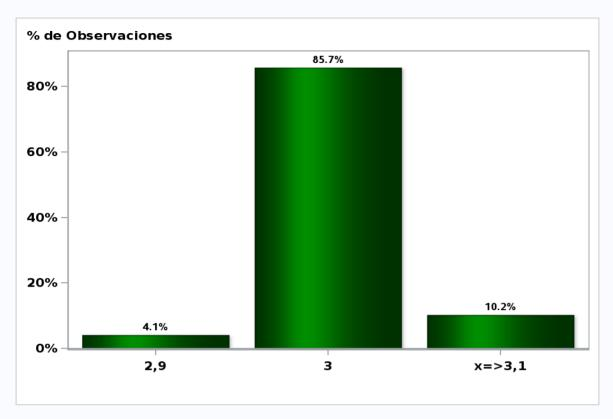
Monthly Survey On Expectations December 2018 Inflation december 2019 (12-month change)

Answers: 50 Median: 2,9%



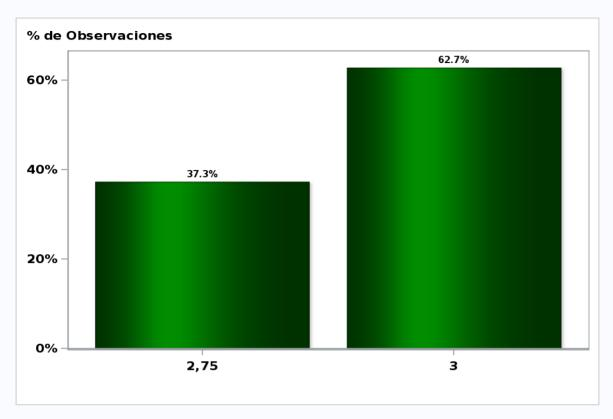
Monthly Survey On Expectations December 2018 Inflation december 2020 (12-month change)

Answers: 49 Median: 3%



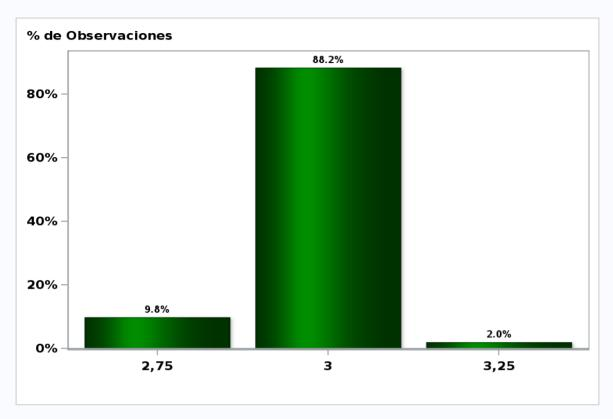
Monthly Survey On Expectations December 2018 Monetary Policy rate target following meeting

Answers: 51 Median: 3%



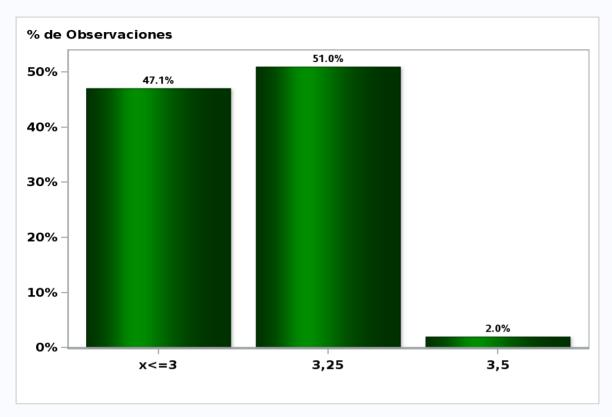
Monthly Survey On Expectations December 2018 Monetary Policy rate target second following meeting

Answers: 51 Median: 3%



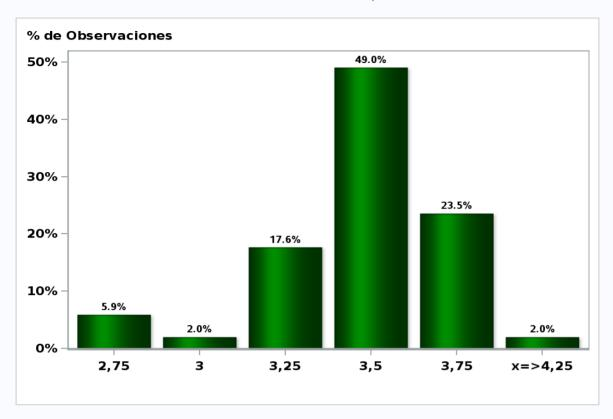
Monthly Survey On Expectations December 2018 Monetary Policy rate target In five months

Answers: 51 Median: 3,25%



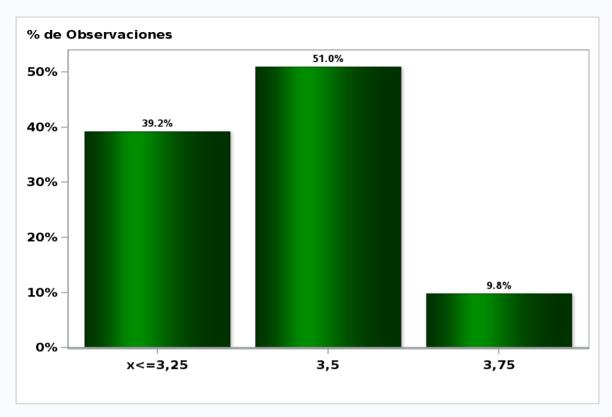
Monthly Survey On Expectations December 2018 Monetary Policy rate target december 2019

Answers: 51 Median: 3,5%



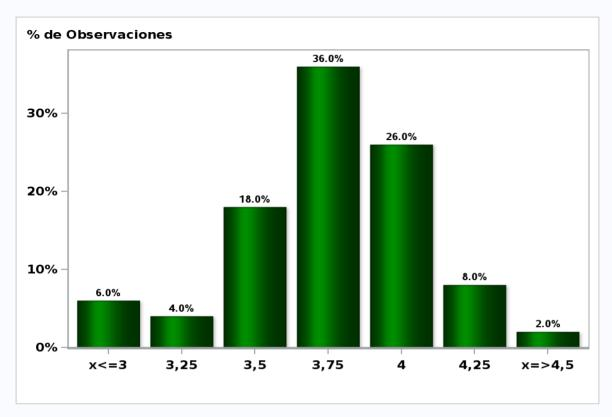
Monthly Survey On Expectations December 2018 Monetary Policy rate target in eleven months

Answers: 51 Median: 3,5%



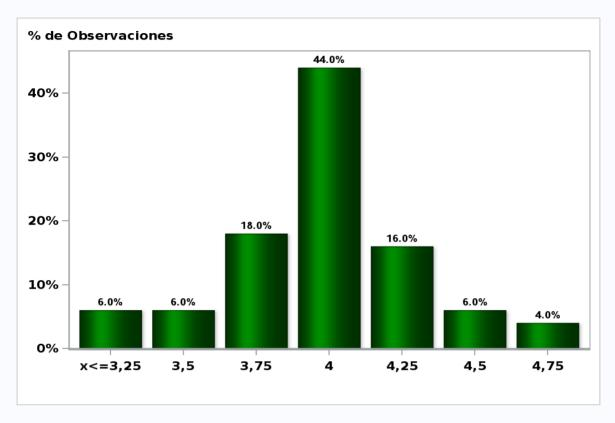
Monthly Survey On Expectations December 2018 Monetary Policy rate target in seventeen months

Answers: 50 Median: 3,75%



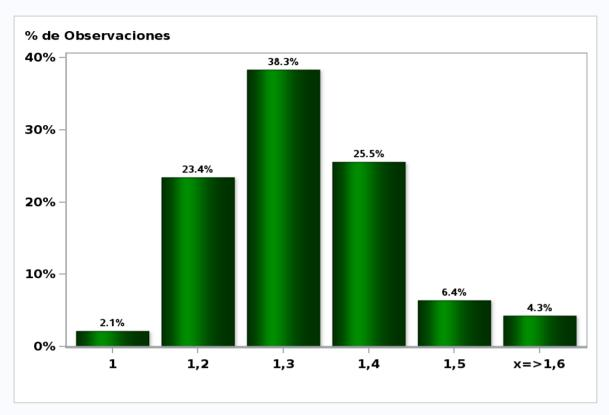
Monthly Survey On Expectations December 2018 Monetary Policy rate target in twenty three months

Answers: 50 Median: 4%



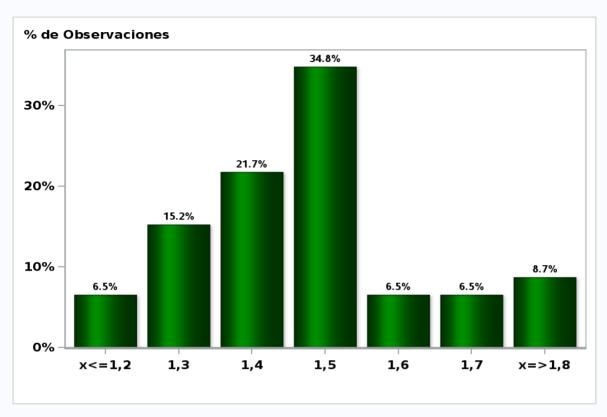
Monthly Survey On Expectations December 2018 5-Year BCU In two months

Answers: 47 Median: 1,3%



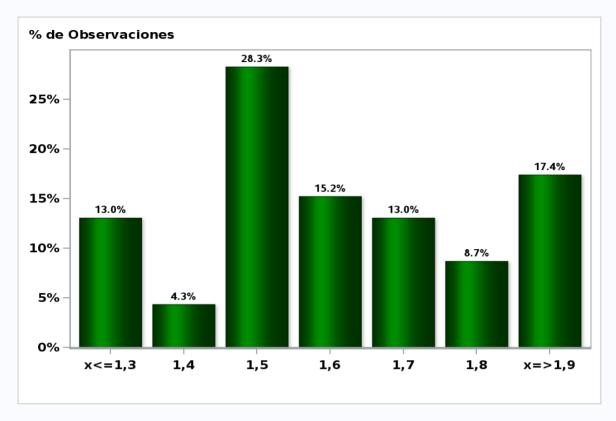
Monthly Survey On Expectations December 2018 5-Year BCU in eleven months

Answers: 46 Median: 1,5%



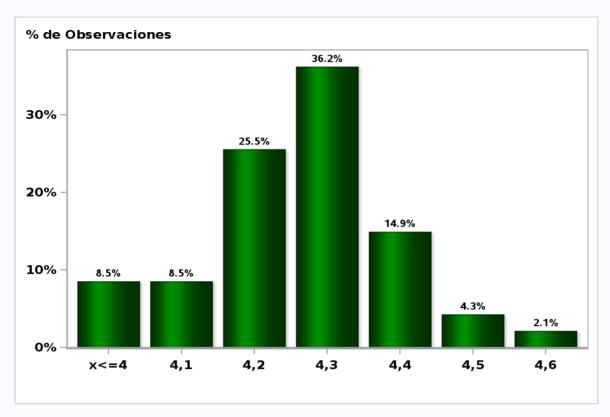
Monthly Survey On Expectations December 2018 5-Year BCU in twenty three months forward

Answers: 46 Median: 1,6%



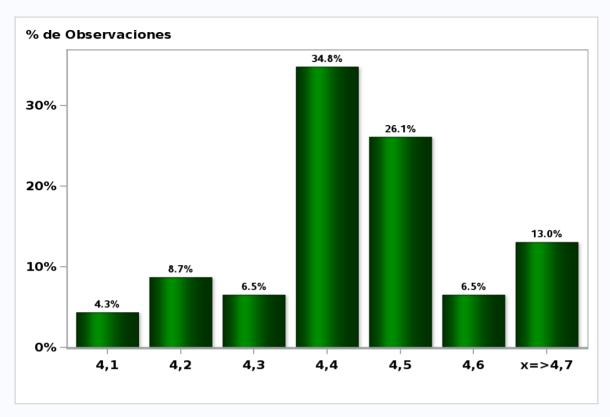
Monthly Survey On Expectations December 2018 5-Year BCP in two months

Answers: 47 Median: 4,3%



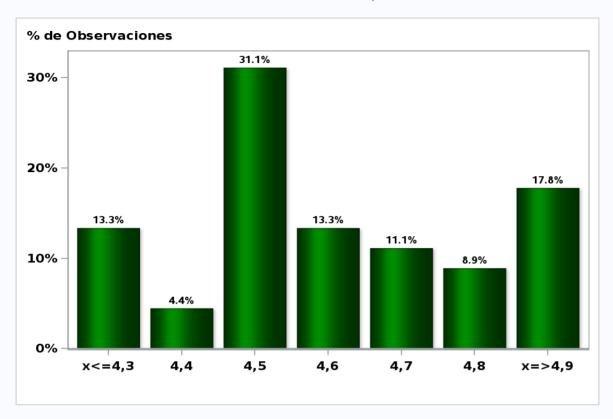
Monthly Survey On Expectations December 2018 5-Year BCP in eleven months

Answers: 46 Median: 4,4%



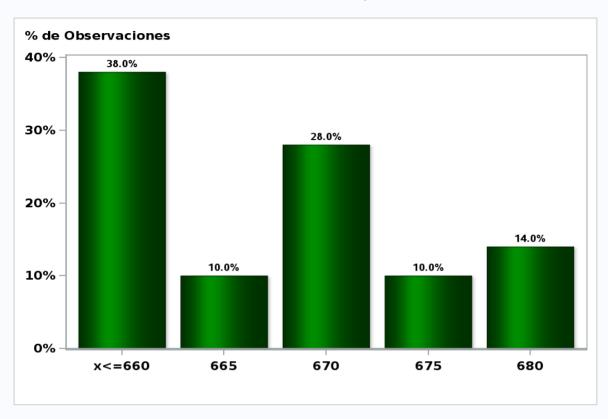
Monthly Survey On Expectations December 2018 5-Year BCP in twenty three months forward

Answers: 45 Median: 4,6%



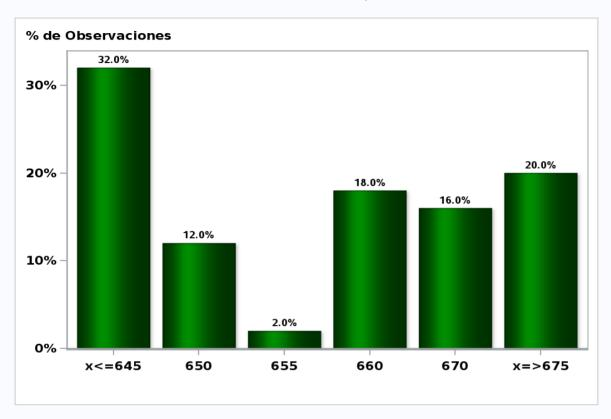
Monthly Survey On Expectations December 2018 Exchange Rate in two months (CH \$ per US\$)

Answers: 50 Median: \$670



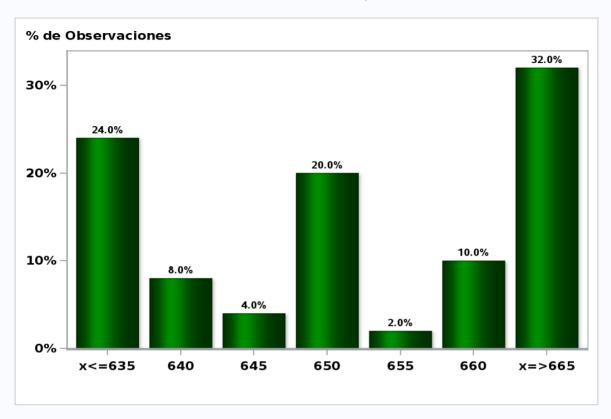
Monthly Survey On Expectations December 2018 Exchange Rate in eleven months (CH \$ per US\$)

Answers: 50 Median: \$660



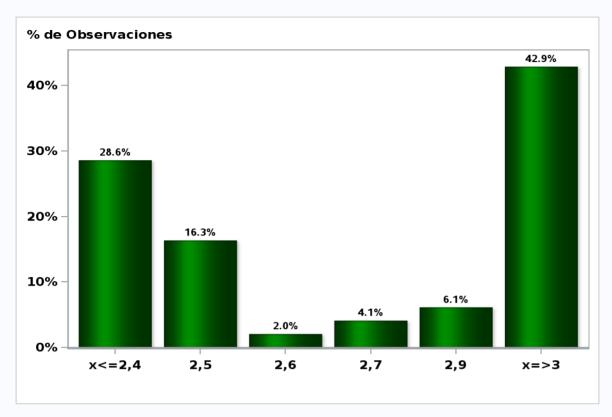
Monthly Survey On Expectations December 2018 Exchange Rate in twenty three months forward (CH \$ per US\$)

Answers: 50 Median: \$650



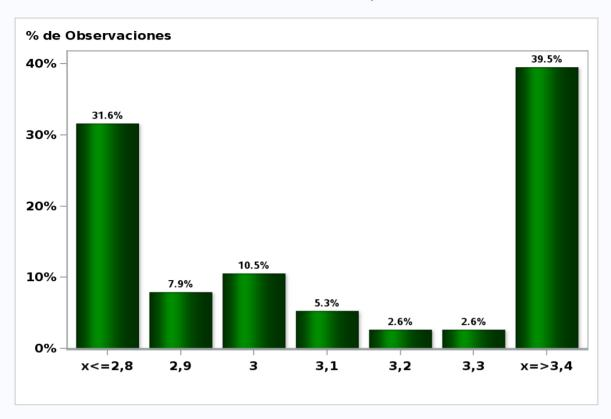
Monthly Survey On Expectations December 2018 IMACEC (Monthly Activity Index) one month ago

Answers: 49 Median: 2,7%



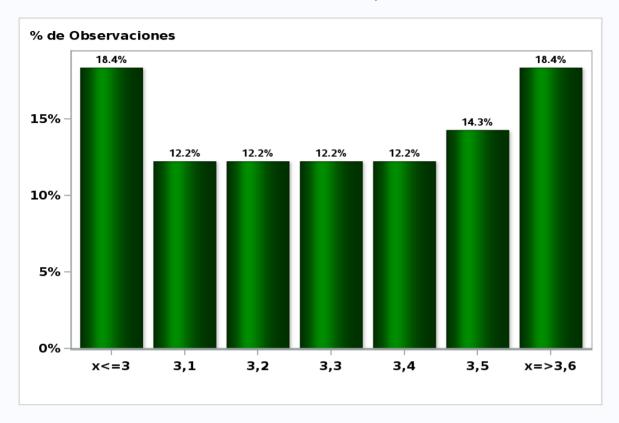
Monthly Survey On Expectations December 2018 IMACEC No Mining (Monthly Activity Index) one month ago

Answers: 38 Median: 3,1%



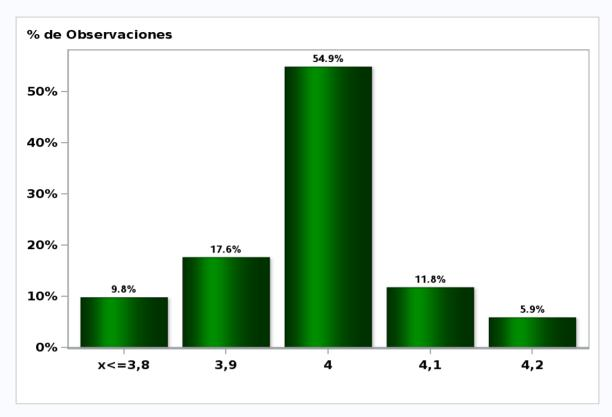
Monthly Survey On Expectations December 2018 GDP within calendar quarter of the survey

Answers: 49 Median: 3,3%



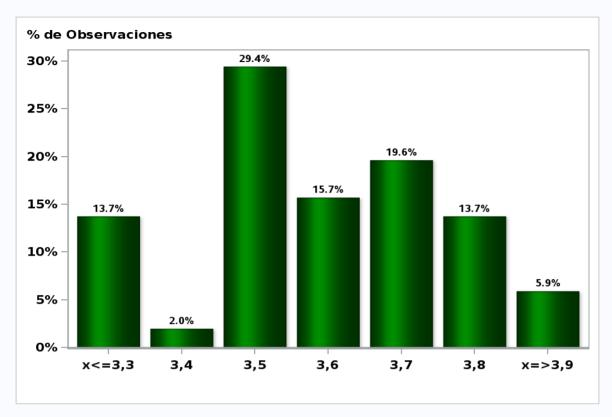
Monthly Survey On Expectations December 2018 GDP year 2018 (12-month change)

Answers: 51 Median: 4%



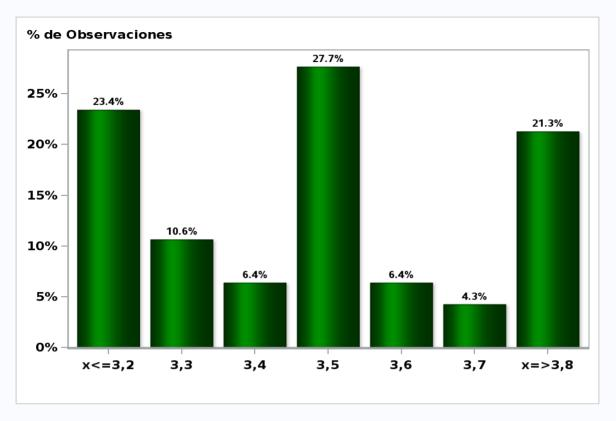
Monthly Survey On Expectations December 2018 GDP year 2019 (12-month change)

Answers: 51 Median: 3,6%



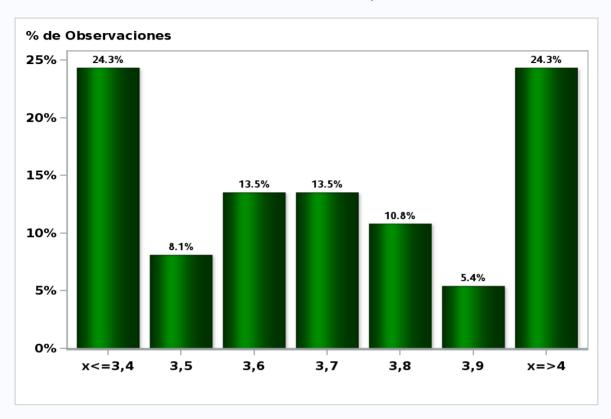
Monthly Survey On Expectations December 2018 GDP year 2020 (12-month change)

Answers: 47 Median: 3,5%



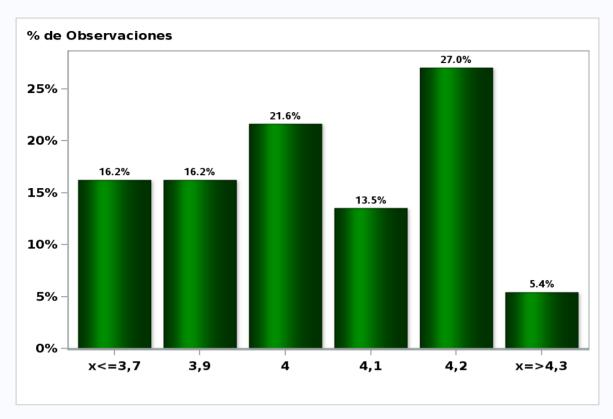
Monthly Survey On Expectations December 2018 GDP No Mining within calendar quarter of the survey

Answers: 37 Median: 3,7%



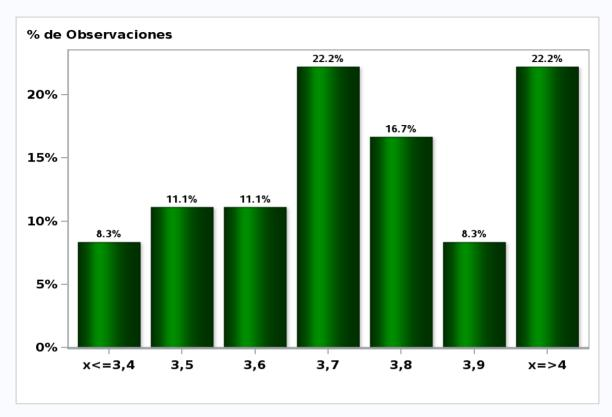
Monthly Survey On Expectations December 2018 GDP No Mining year 2018 (12-month change)

Answers: 37 Median: 4%



Monthly Survey On Expectations December 2018 GDP No Mining year 2019 (12-month change)

Answers: 36 Median: 3,7%



Monthly Survey On Expectations December 2018 GDP No Mining year 2020 (12-month change)

Answers: 34 Median: 3,6%

